

School Plan for Student Achievement (SPSA) Template

Instructions and requirements for completing the SPSA template may be found in the SPSA Template Instructions.

School Name Redwood Middle School County-District-School (CDS) Code 56 73759 6055891 Schoolsite Council (SSC) Approval Date August 29, 2023 Local Board Approval Date

Purpose and Description

Briefly describe the purpose of this plan (Select from Schoolwide Program, Comprehensive Support and Improvement, Targeted Support and Improvement, or Additional Targeted Support and Improvement)

Purpose:

The purpose of the School Plan for Student Achievement (SPSA) is to create a cycle of continuous improvement of student performance, and to ensure that all students succeed in reaching academic standards. Site principals, staff, leadership team, and parents are actively involved in the process. All decisions are based on careful analysis and reflection and are a part of the on-going process of improving student learning.

At Redwood Middle School, our mission is to develop life-long learners who communicate, collaborate, and think critically, creatively, and independently. We encourage students to embrace the challenges that are necessary to become outstanding citizens and scholars. Redwood is a community that strives to maintain a safe, nurturing, and academic environment where there is a place for everyone. The Redwood mission statement was recently revisited and reviewed in 2021 to ensure that meeting the needs of all students is at the forefront of our work. The focus on learning loss and reconnecting with students in an in person learning environment is a main priority as some students are still struggling from the pandemic learning years.

The vision that unifies our staff is to create a place in "Vikingville" where every student belongs. We are promoting community by hosting lunchtime activities, daily announcements, and ASB activities to the extent possible with a mission of keeping our inclusive school culture a priority. Redwood will continue with Second Step curriculum where students are engaged in Social Emotional learning activities with topics such as bullying prevention, citizenship, and healthy living. The SEL curriculum will be delivered during our Advisory classes. In addition to Advisory, WEB (Where Every Student Belongs) will start the year of strong with 8th grade students connecting to 6th grade students through Advisory classes. Finally, during Advisory, our two counselors will deliver a host of college and career readiness topics through advisory to help build connections with students and support our students academically.

2023-2024 marks the 5th year for our EDGE program- Where Every Discovery Generates Empowerment. The mission statement for our EDGE students is to unite the rigorous academic disciplines of English, social studies, science, and innovative thinking by encouraging the exchange of ideas through collaboration and problem-based learning. The 7th-grade EDGE program will consist of English and science classes. Our 7th grade EDGE team embraced the concurrent class model and are teaching students at home and in school simultaneously. Together, the student with their EDGE teachers and classmates will collaboratively support the student's journey by collecting and analyzing information while, at the same time, developing communication skills. Public speaking and scholarly writing for a real-world audience along with research skills within an intellectual, innovative and nurturing environment will be emphasized. The 7th-grade EDGE program will strengthen and extend critical thinking, independent research skills, and collaborative teamwork focusing on problem solving. After completing the 7th-grade EDGE program, the student will then continue their studies in 8th-grade as a member of the English/social studies EDGE cohort. The 8th-grade EDGE program is the social studies and English classes. Together, the student with their EDGE teachers and classmates will collaboratively support the student's journey by collecting and analyzing information while, at the same time, developing communication skills. Public speaking and scholarly writing for a realworld audience along with research skills within an intellectual, innovative and nurturing environment will be emphasized. The student will then, hopefully, continue their studies by applying to The Center for Advanced Studies and Research, a three-year program at Thousand Oaks High School, beginning in 10th grade. The 7th- and 8th-grade EDGE Cohort classes will encourage students to innovate, create, collaborate, embrace challenges, explore through inquiry, see multiple perspectives, think critically and learn from failure while practicing a growth mindset.

In addition to EDGE, the REAL Academy is now fully operational and is serving close to 100 students on campus. REAL Academy stands for Redwood Entrepreneurship Academy for Learning. We have been working hard to vertically articulate the efforts of RMS and TOHS to support our students in their study of entrepreneurship. Redwood was awarded the Middle School Foundation Academies Grant in the amount of \$25,000 for us to properly plan and collaborate last year. Redwood was also awarded with a follow-up grant (\$50,000) to implement our vision with purchases of necessary curriculum, equipment, and student events. We are working with the CTE coordinator at TOHS as our academy continues to grow and develop. The REAL academy is a pathway to ETHOS at Thousand Oaks High School.

Redwood has several signature performing arts programs such as an award winning marching band, strings, chorus, and musical theatre. Our programs continue to grow post pandemic and we are excited for the future. More than 50% of our student body have participated in performing arts in years past and we are almost back at that number this year. Our students have opportunities for Leadership by joining as a WEB leader or applying for ASB. This year, our WEB leaders work during lunch time providing activities for our 6th grade students by making

connections and building capacity as student leaders. In addition to performing arts, students have teen center sports, clubs, dance team, and other fun ASB events to connect students to school.

Our active PTSA enhances the Redwood community with many events and activities. Some of those events are designed to engage the entire family: Viking WEB camp, Fall Festival, Red Ribbon Week, Reflections, Inclusive Students Week, and Abilities Awareness Week. We are very grateful for the support of our amazing parents.

Redwood is united by a common goal of helping every student achieve their highest potential.

Briefly describe the school's plan for effectively meeting the ESSA requirements in alignment with the Local Control and Accountability Plan and other federal, state, and local programs.

EC Section 64001 requires the development of the SPSA to include the following:

- A comprehensive needs assessment (pursuant to ESSA)
- Analysis of verifiable state data, consistent with state priorities, including state determined long term goals
- May include local data
- An identification of the process for evaluating and monitoring the implementation of the SPSA and progress towards accomplishing the goals

All schools within the CVUSD complete a Comprehensive Needs Assessment as part of the SPSA development process. Part of this needs assessment includes the analysis of California State Dashboard data as well as local assessment data including benchmark assessments, attendance data, survey data, and grade mark reports. In the spring of 2021, based on state guidelines, CVUSD elected to use local data to monitor student progress and inform SPSA plans and site goals. School sites will include the 2021-22 and 2022-23- CAASPP data as an important reference, and they will also include local data from the 2022-23 school year.

The Comprehensive Needs Assessment and SPSA goals are developed in collaboration with school site stakeholder groups, including the School Site Council and English Learner Advisory Council, with the goal of improving student outcomes, including addressing the needs of all student groups. These goals are aligned to the CVUSD LCAP and are consistent with the 8 State Priorities. During the course of the year, School Site Councils and other site stakeholder groups evaluate and monitor the implementation of the SPSA and progress towards accomplishing the goals.

Table of Contents

SPSA Title Page	1
Purpose and Description	1
Table of Contents	4
Comprehensive Needs Assessment Components	6
Data Analysis	6
Surveys	6
Classroom Observations	7
Analysis of Current Instructional Program	8
Educational Partner Involvement	19
Resource Inequities	23
School and Student Performance Data	24
Student Enrollment	24
CAASPP Results	
ELPAC Results	
Student Population	
Overall Performance	34
Academic Performance	
Academic Engagement	42
Conditions & Climate	46
Goals, Strategies, & Proposed Expenditures	49
Goal 1	49
Goal 2	69
Goal 3	
Goal 4	
Budget Summary	100
Budget Summary	100
Other Federal, State, and Local Funds	100
Budgeted Funds and Expenditures in this Plan	101
Funds Budgeted to the School by Funding Source	101
Expenditures by Funding Source	101
Expenditures by Budget Reference	101
Expenditures by Budget Reference and Funding Source	102
Expenditures by Goal	102
School Site Council Membership and Assurances	104
Advisory Council Recommendations	106
Instructions	

107
108
108
108
109
110
111
113
116
118

Comprehensive Needs Assessment Components

Data Analysis

Please refer to the School and Student Performance Data section where an analysis is provided.

Surveys

This section provides a description of surveys (i.e., Student, Parent, Teacher) used during the schoolyear, and a summary of results from the survey(s).

CVUSD conducted an annual feedback survey for the 2022-2023 school year. The results reflect the following: Students in grades 4-12, certificated and classified staff, and parents/guardians.

83% of parents/guardians reported that their student(s) seem eager to attend school each day. 85% of parents/guardians reported that their student(s) school(s) were inclusive environments that value all people.

86% of parents/guardians reported that their student's school was physically safe.

92% of parents/guardians reported that they are informed regarding their student(s) academic progress.

84% of parents/guardians reported that they are comfortable sharing their thoughts and ideas at their student's school.

93% of parents/guardians reported that teachers and staff treat them respectfully.

98% of elementary students reported they feel their teachers care about them.

93% of elementary students reported that their school is inclusive.

90% of middle and high school students reported feeling their teachers care about them.

89% of middle and high school students reported that their counselors care about them.

79% of middle and high school students reported feeling their school is an inclusive environment that values all people.

73% of middle and high school students reported that they know an adult on campus that they can go to when they are feeling sad, upset, or worried.

91% of staff reported that working for CVUSD is a positive experience.

87% of staff reported that they are comfortable discussing workplace issues with their supervisors. 92% of school site staff reported that students feel at school.

83% of school site staff reported that students are engaged and motivated.

95% of school site staff reported that their school site embraces diversity; and 94% reported that their school site embraces inclusion.

Redwood student survey data shows the following of approximately 350 students reporting on the LCAP:

83% of students reported that they think their teachers care about them

89% of students reported that they think their counselor cares about them

87% of students report that their counselor is available to meet with them

56% of students report feeling the amount of homework they receive is appropriate.

43% of students report enough time to handle their schoolwork along with all their extracurricular activities

47 students reported that they missed school because they didn't finish HW the night before.

74% of students said the classroom rules and ways of doing things are fair

94% of students said they know what they should be doing and learning.

71% of students reported that they know an adult to go to on campus for help

120 students reported they have experienced bullying.

16 students reported that they don't believe their teachers think they can do well in school.

300 students reported that they like being at this school.

20 Redwood certificated teaching staff reported the following:

76% teachers reported that the school's climate is conducive to teaching and learning 88% teachers reported that the school's climate fosters social and emotional learning for students and staff

58% teachers agree that students are engaged and motivated

94% teachers reported that they are generally enthusiastic about working with their students on a daily basis

53% of teachers reported that they have witnessed students bullying one another

Classroom Observations

This section provides a description of types and frequency of classroom observations conducted during the school-year and a summary of findings.

CVUSD certificated personnel are observed over the course of the year as well as selected on and off schedule teachers receive an evaluation in the spring. Administrators meet with certificated and classified personnel to discuss observations, provide constructive feedback and to highlight areas of success.

CVUSD schools engage in both informal and formal classroom observations to provide feedback as well as guide instructional practices and professional learning. Following observations, administrators hold conferences with teachers to share reflections on the observations. Based on hire date, administrators conduct teacher evaluations including a key standards and elements conference based on the California Standards for the Teaching Profession (CSTP) within the first 60 days of school starting to set three goals. Progress on these goals is monitored both informally and formally throughout the year and culminates in a formal evaluation and conference. CVUSD continues to provide coaching and guidance with UDL practices in the classroom. Administrators also monitor and model best practices for considering Diversity, Equity, and Inclusion (DEI) in instructional planning and delivery. Teachers participating in the CVUSD Teacher Induction Program also meet regularly with support providers for goal-setting, observation, and reflection on alignment with the CSTP.

CVUSD certificated personnel are observed over the course of the year as well as selected on and off schedule teachers receive an evaluation in the spring. Administrators meet with certificated and classified personnel to discuss observations, provide constructive feedback and to highlight areas of success.

Informally, Principals along with the Superintendent, Assistant Superintendent, and Instructional Services Directors regularly walk through classrooms to observe student learning and instruction. School sites also engaged in UDL walkthroughs facilitated by site and district staff to observe best practices in classrooms.

All teachers receive at least one formal observation by a Redwood site administrator. Probationary and temporary teachers receive at least two formal observations, an evaluation, and several informal observations throughout the school year. Site administrators regularly conduct informal classroom observations via walkthroughs. All teachers meet with site administrators to discuss the observations and are given commendations regarding instructional practices and recommendations

for future growth. At Redwood, the Principal frequently shares best practices emails with all staff during informal observations of teachers. As we continue implement UDL strategies, the best practices emails will have a UDL focus, highlighting UDL strategies observed and then sharing those best practices school wide with a distant learning environment. Redwood department chairs also observe teachers in their departments and submit a formal observation through talent ed.

Analysis of Current Instructional Program

The following statements are derived from the Elementary and Secondary Education Act (ESEA) of 1965 and Essential Program Components (EPCs). In conjunction with the needs assessments, these categories may be used to discuss and develop critical findings that characterize current instructional practice for numerically significant subgroups as well as individual students who are:

- Not meeting performance goals
- Meeting performance goals
- Exceeding performance goals

Discussion of each of these statements should result in succinct and focused findings based on verifiable facts. Avoid vague or general descriptions. Each successive school plan should examine the status of these findings and note progress made. Special consideration should be given to any practices, policies, or procedures found to be noncompliant through ongoing monitoring of categorical programs.

Standards, Assessment, and Accountability

Use of state and local assessments to modify instruction and improve student achievement (ESEA)

CVUSD students in grades 6-8 took benchmark assessment in math during Semesters 1 & 2. Students in grade 6- 8 and 11 took the CAASPP summative assessments in both English and Math. Additionally, 11th and/or 12th grade students had the option to take the CAST exam in science. English Language Development assessments are also utilized to modify instruction and improve student achievement, including: English Language Proficiency Assessments for California (ELPAC) and curriculum-based unit and formative assessments.

Results from these assessments are used to inform instruction and establish schoolwide goals. Assessment data is analyzed by the site principal, leadership team, School Site Council, and teachers to engage in the continuous cycle of improvement. Local assessment data is also routinely analyzed through department/grade level Professional Learning Community (PLC) time. PLC's discuss local assessment alignment, student performance, best practices, and analyze student work, utilizing specific protocols and developing collective plans of action.

CVUSD is utilizing a new data management system, Mastery Connect, that allows staff to produce reports and analyze data for student strengths and weaknesses as well as item analysis for specific assessments. Students take assessments all online as part of the system. Performance data can be disaggregated and reported out by student groups, providing teachers with the opportunity to closely monitor the performance of targeted groups, including English Learners, Socio-economically Disadvantaged, Homeless, and Foster. The California Department of Education (CDE) provides a variety of data reports through their web site and DataQuest. This tool is used to produce data reports for our SPSA.

Teachers continue to use Canvas, our learning management system, to administer classroom assessments and monitor student progress. Canvas integrates with Mastery Connect to allow for administration, data analysis, and disaggregation of data. Canvas will continue to be the learning management system uniformly used moving forward.

Use of data to monitor student progress on curriculum-embedded assessments and modify instruction (EPC)

CVUSD began utilizing a new data management system, Mastery Connect, that allows staff to produce reports and analyze data for student strengths and weaknesses as well as item analysis for specific assessments. Students take assessments all online as part of the system. Performance data can be disaggregated and reported out by student groups, providing teachers with the opportunity to closely monitor the performance of targeted groups, including English Learners, Socio-economically Disadvantaged, Homeless, and Foster. The California Department of Education (CDE) provides a variety of data reports through their web site and DataQuest. This tool is used to produce data reports for our SPSA.

Teachers continued to use Canvas, our learning management system, to administer classroom assessments and monitor student progress. Canvas integrates with Mastery Connect to allow for administration, data analysis, and disaggregation of data. Canvas will continue to be the learning management system uniformly used moving forward.

Staffing and Professional Development

Status of meeting requirements for highly qualified staff (ESEA) 100% of CVUSD teachers are credentialed and properly assigned.

Sufficiency of credentialed teachers and teacher professional development (e.g., access to instructional materials training on SBE-adopted instructional materials) (EPC)

CVUSD teachers are provided three (3) pupil-free work days dedicated to professional learning. These days are led and organized by district and school site leadership. CVUSD Local Control Accountability Plan (LCAP) Goal 2 is to "ensure highly qualified and effective staff are provided with targeted professional development, and have an understanding that all job responsibilities are structured to support positive student outcomes." Current LCAP actions/services focus on professional learning related to Universal Design for Learning (UDL), Diversity Equity & Inclusion practices, Social Emotional Learning, Professional Learning Communities (PLCs and Impact Teams), 1:1 Technology implementation, Core Literature, inclusive practices such as co-teaching, and other curriculum based professional learning opportunities.

During the week of August 15 to 19, CVUSD teachers were provided with a range of optional, professional learning opportunities, including UDL, Social-emotional learning, Canvas, SeeSaw, trauma-informed classrooms, Math IXL, ESGI, Unique, DEI, social-emotional learning practices, and Special Education report writing. Additionally, secondary English teachers facilitated professional learning opportunities for colleagues, sharing curriculum and units built over the summer to provide continuity regarding diverse core literature titles.

CVUSD maintains 3 pupil-free professional learning days. Provided 2 days of all-district professional development on August 22nd and November 1st with the focus on Universal Design for Learning and the intersections with social-emotional learning and diversity, equity, and inclusion. Designated focus UDL Checkpoints for the year 7.2 (optimizing relevance, value, and authenticity) and 8.3 (fostering collaboration and community). Provided opportunities for teachers to engage in the practice of designing for equitable first instruction. Introduced strategies for optimizing student voice and choice. March 17th provided important training to all elementary students on positive behavior supports and understanding the key functions of behavior, while secondary teachers participated in in-depth discussions on the pillar of "accuracy" from Joe Feldman's book "Grading For Equity".

In addition, during the 2022-23 school year, a cohort of secondary English teachers participated in the UCLA Center X professional development series, (De)Normalizing Literature, to develop instructional strategies for the teaching of diverse core literature titles.

All elementary and secondary counselors participated in on-going professional development on social-emotional learning with a specific emphasis on the CASEL competencies: self-management, social-awareness, self-awareness, responsible decision-making, and relationship skills. In addition, all counselors and site administration are participating in the Hatching Results professional learning series to develop a comprehensive school counseling program (TK-12) that addresses students' academic, college and career, and social-emotional development.

Redwood core academic department chairs and now understudies participate in the CAPS Network training on how to build effective Professional Learning Communities. This training will be shared sitewide and will be focused on identifying learning targets, formulating common assessments, and then sharing that data department wide to identify students who learned it and those that did not. Students who are not meeting grade level targets will be identified and provided with intervention and supports.

Alignment of staff development to content standards, assessed student performance, and professional needs (ESEA)

CVUSD's professional learning plan is rooted in addressing student performance for all students, including student groups, by best meeting the content standards. District-wide professional learning related to Universal Design For Learning (UDL) serves as the defined instructional framework across all grade-levels and content areas. While UDL implementation bolsters learning for all students, it specifically targets student groups, namely students with disabilities and English Learners, that have underperformed significantly compared to same age peers in the past. UDL supports all students' access to learning rigorous content standards. In addition, CVUSD is committed to providing teachers with relevant training related to Diversity, Equity & Inclusion, curriculum adoptions, content standards, technology, data management, and social-emotional learning. CVUSD provides a new teacher Induction Program based on the California Standards For The Teaching Profession for all teachers with California Preliminary Teaching Credentials. All teachers are provided with professional learning on the intersection of UDL, DEI and SEL and the importance of focusing on student engagement and student voice.

Administrators engage in professional development related to DEI, UDL, PLCs, Restorative Justice, and trauma informed care to lead sites in using inclusive and supportive practices with students and families.

Additionally, English Learner Advisor Teachers and GATE Facilitators at each school site receive monthly professional development on meeting the needs of English Learners and GATE students in the classroom. These sessions include access to activities, resources and strategies. These facilitators present their resources and strategies at their recurring school site faculty meetings. Teacher representatives serve on CVUSD committees including subject area MTSS, SEL, Core Literature, report cards, curriculum and assessment, and technology.

Redwood core academic department chairs and now understudies participate in the CAPS Network training on how to build effective Professional Learning Communities. This training will be shared sitewide and will be focused on identifying learning targets, formulating common assessments, and then sharing that data department wide to identify students who learned it and those that did not. Students who are not meeting grade level targets will be identified and provided with intervention and supports.

Ongoing instructional assistance and support for teachers (e.g., use of content experts and instructional coaches) (EPC)

CVUSD provides a system of instructional assistance and support for teachers. CVUSD leads its own accredited New Teacher Induction program by utilizing Teachers on Special Assignment (TOSA) to support teachers with preliminary teaching credentials. A host of other TOSAs in the district provide focused support in the following areas: Assistive Technology, Inclusion, Educational Technology, Professional Learning, Visual and Performing Arts, Transitional Kindergarten, UDL and Intervention, and GATE. The TOSAs provide on-going professional development and consultation to teachers, as well as conducting a number of district-level tasks that serve all student groups.

Teacher collaboration by grade level (kindergarten through grade eight [K–8]) and department (grades nine through twelve) (EPC)

CVUSD schools engage in Professional Learning Community (PLC) practices on a regular basis. Grade-level or departments meet regularly for common planning time. All principals and numerous teacher teams across CVUSD have been provided formal training on PLCs. This time is used for a number of purposes: developing common assessment, curriculum development, identifying essential standards, assessing student work, and developing collective action that responds to student performance data. Through PLCs, teachers collaborate to focus on implementing the school site and district focus areas of Universal Design for Learning, Diversity, Equity, and Inclusion, and socialemotional learning.

Teaching and Learning

Alignment of curriculum, instruction, and materials to content and performance standards (ESEA)

At Redwood, we enhance and infuse the curriculum with many different ancillary approaches. In English, teachers incorporate the Jane Schaffer Method for Essay Writing to complement, extend, and enhance the Step Up to Writing program used in many elementary schools In Social Studies for example, teachers use TCI materials. The TCI curriculum institute Teachers Curriculum Institute (TCI) is teaching for the 21st Century learner, TCI marries content, purposeful technology and an interactive classroom. Lessons start with an Essential Question incorporating graphic notetaking, groupwork, step x step discovery and experiential activities. It incorporates a variety of learning styles allowing students of all abilities to learn. All teachers and students have access to online subscriptions. Additionally, in Social Studies the DBQ Project is an inquiry model of instruction that provides opportunities for students to read complex texts, exercise critical thinking, and write to communicate their thinking. It integrates skills with content in history. It engages and challenges students at all academic levels as they grapple with a variety of primary and secondary sources with emphasis on non-fiction informational text. Lessons are inquiry-based, content-specific, and provide practice reading as well as speaking and writing. Students are faced not only with unfamiliar vocabulary and writing styles, but with cultural references that are different from their own immediate world. And finally, for social studies, the Stanford Educational History Project (SHEG). Reading Like a Historian" is a strategy developed by Stanford University in which students approach history by reading primary source documents. Anchored by these texts, students explore different perspectives of historical events and develop opinions based on their reading. It encourages students to read and think like a historian through sourcing, contextualization, close reading, and corroborating. Facts are mastered by engaging students in historical questions that spark their curiosity and make them passionate about seeking answers. Students look for patterns, make sense of contradictions, and formulate reasoned interpretations are prompted to defend their answers with evidence for the documents, to check claims against evidence. Students are supported through difficult by providing modified documents, scaffolding, guided questions and graphic organizers.

Redwood Middle School science is implementing the Next Generation Science Standards (NGSS). Redwood is piloting new science materials this year. In addition to the currently-adopted Focus On Science textbooks by Prentice Hall, teachers pull from and create NGSS-aligned resources. One such resource is STEMscopes, created by Accelerate Learning Inc. This curriculum is aligned to the NGSS and has been approved by California for use in K-8 classrooms. It is an online-platform, harnesses phenomena-driven learning, and follows the 5E lesson-plan model. Teachers also use interactive computer simulations like PhET Interactive Simulations, created by the University of Colorado at Boulder, and Gizmos, created by ExploreLearning, which allow students to visualize and manipulate the variables of sicence. This online curriculum provides scaffolded instruction for all learners including SWD creating a more inclusive classroom. Teachers have utilized materials from the California Education and Environment Initiative (EEI) to meet the Environment Principles and Concerns (EP&C) standards. By using these resources and more, teachers strive to create a wellrounded science curriculum for the students at Redwood Middle School.

CVUSD uses state-approved instructional materials in all subject areas. Each content area and grade level has a fully articulated course of study that designates the pacing and alignment of curriculum to the state standards. Teachers and administrators regularly ensure horizontal and vertical alignment of standards-based curriculum and instruction through quarterly content Articulation Meetings. SBAC interim assessments in ELA and Math are used in grades 6-8 & 11 to provide alignment to state standards and monitor student progress. In 2022-2023, CVUSD adopted new instructional materials for secondary Science and grades 9-12 History/Social Science; these materials had not been updated respectively since the 2007 and 2006 school year.

Core literature titles with diverse authors and/or with diverse protagonists have been added to the secondary ELA curriculum as required materials to be implemented at each grade level. In a

collaborative effort, English teachers from secondary sites created units of study and added lessons and resources to an electronic library of resources for all ELA teachers to access.

Adherence to recommended instructional minutes for reading/language arts and mathematics (K–8) (EPC)

CVUSD teachers adhere to Board-approved instructional minutes for all subject areas.

Lesson pacing schedule (K–8) and master schedule flexibility for sufficient numbers of intervention courses (EPC)

CVUSD Secondary departments use curriculum pacing and formative assessments to monitor student progress and calibrate learning practices. Secondary schools are provided an additional section allocation for reading and math intervention and class size reduction. Oasis and other guided studies courses are added to the master schedule to provide students with academic support and to address learning gaps.

Additionally, the Newcomer Academy has been instituted at Newbury Park High School to serve and support our English Learner population who are new to the country.

Availability of standards-based instructional materials appropriate to all student groups (ESEA)

All CVUSD students have access to appropriate California State approved curriculum in all content areas. Students in special education use the same state adopted materials that are used in the general education classrooms as well as supplemental materials and out of level when needed and designated in a student's IEP. English Learners receive instruction in content areas using standards-based instructional materials for designated and integrated teaching of the ELD standards.

Use of SBE-adopted and standards-aligned instructional materials, including intervention materials, and for high school students, access to standards-aligned core courses (EPC)

All CVUSD classroom curriculum is Board approved in all subject areas. During this process, teachers review and pilot materials to evaluate them based on our local needs and their alignment to state standards. Intervention materials from the adopted curricula are utilized for students requiring additional support, along with additional research-based, state standards-aligned digital and print materials. Teachers receive training in the implementation of these materials with fidelity.

CVUSD teachers and schools employ Tier 2 interventions, in addition to Tier 1 instruction, for students who demonstrate a need for additional support. These intervention materials are aligned to the state standards. English learners are provided with intervention programs, including Smarty Ants, Imagine Learning, and Achieve 3000 designed for English Learners and EL instructional strategies for elementary and middle school students. Students with disabilities use various online programs (eg. Seesaw, Boom Cards, UNIQUE) to determine which one provides for the highest level of student engagement and access.

Guided Studies classes are provided at the middle school level to support students in ELA and Math.

Opportunity and Equal Educational Access

Services provided by the regular program that enable underperforming students to meet standards (ESEA)

CVUSD teachers employ a range of instructional strategies to engage all students in meeting the California State Standards. District and school site staff regularly review, analyze, and develop actions based on data for "overall" student performance and also by the achievement of all student groups. Every secondary school employs forms of Professional Learning Communities (PLCs) to engage in on-going steps to support underperforming students in the regular program. CVUSD's LCAP Goal 1 provides secondary schools with funding to provide targeted academic intervention for any underperforming student before, during, or after-school.

Evidence-based educational practices to raise student achievement

The following research-based educational practices are utilized: Universal Design for Learning, Multi-Tiered Systems of Support (MTSS), PLC's,, Designated and Integrated ELD, differentiated instruction, Webb's Depth of Knowledge, guided reading, academic language instruction, formative assessment, co-constructed rubrics, corrective feedback, learning goals, check for understanding, student investigations, inquiry-based learning, and cooperative learning.

Parental Engagement

Resources available from family, school, district, and community to assist under-achieving students (ESEA)

Redwood utilizes a variety of community, district, and county resources that are designed to support student development, academic success, and engagement. CVUSD partners with Thousand Oaks Teen Center for outreach mentors who meet with small groups of students and discuss common issues and provide resources and social/emotional support. The Thousand Oaks Police Department, the City of Thousand Oaks, and the CVUSD have a long-standing partnership that results in the placement of a School Resource Officer who serves as a liaison between law enforcement and the student body. Our School Resource officer is available when called up. This partnership has resulted in a very positive relationship that extends to accessing County resources including Child Protective Services (CPS) and the Crisis Team through Ventura County Behavioral Health. CVUSD provides wellness counselors to serve lower level social emotional resources for our students. Community engagement is seen through our 15 plus school clubs as community members visit the campus and guest speak at club meetings as they lend their expertise and experience to the benefit of our students. Redwood families have generously supported school-wide activities through our PTSA and our band booster organizations.

Site Bilingual Facilitators, School Social Workers, and Title 1 Outreach Assistants provide support to parents/families to support student engagement. They provide training and support related to Canvas, Zoom, and Seesaw for families. In addition, they support families in creating a successful home learning environment, as well as trauma and mental health resources. English as a Second Language classes for parents are offered during the school year through Title 1 Outreach. Student Support Services department provides ongoing parent webinars to connect parents to school and to understand developing programs. In addition, parents are encouraged to participate in trainings provided by Project 2Inspire staff where they present information about the US school system and other relevant topics.

A CVUSD team member reached out to all families experiencing homelessness in the month of August. The purpose of the outreach was to determine if the students had access to school supplies, clothing/toiletries and to provide any needed support with the return to school. This personal outreach was also intended to share the name and contact information of their student's school site foster and homeless liaison.

In September, the District foster and homeless liaison worked with each site liaison to reach out to foster and homeless student/family to check in on students attendance and to introduce themselves to their school liaison. The District liaison serves as a connection to community agencies that are able to provide additional support in the areas of temporary housing, rent assistance, and free meals. The District liaison personally connects families to the community agencies in the area of need. Throughout the school year, the school site foster and homeless liaisons will connect with foster and homeless students/families every month to assess attendance, general well-being, and any change in needs.

Involvement of parents, community representatives, classroom teachers, other school personnel, and students in secondary schools, in the planning, implementation, and evaluation of ConApp programs (5 California Code of Regulations 3932)

Redwood has an active Parent Teacher Association (PTA), School Site Council (SSC), and English Language Advisory Council (ELAC). These leadership bodies help set the goals of the school and actively work to increase parent involvement on campus. SSC and ELAC oversee the creation, implementation, and evaluation of Redwood's SPSA during their regularly-scheduled meetings, all of which are open to the public. Parents have many involvement opportunities and representation through School Site Council (SSC), our English Language Advisory Council (ELAC) along with Parent Education classes facilitated by our Outreach Assistant and community partnerships, and our Parent Teacher Association (PTA). Parents are also encouraged to volunteer at school and attend events. Our Special Education District Advisory Council (SEDAC) representatives offer involvement and connection opportunities for parents. Redwood's parent DAC, GATE-DAC, AADAC, LGBTQ+ and DELAC representatives participate in district-level meetings and report back to SSC and ELAC, enriching our district-site level communication.

Funding

Services provided by categorical funds that enable underperforming students to meet standards (ESEA)

Categorical Funds in CVUSD:

- Title III/EIA funds are used to provide additional support and technology in the classroom.
- Title II/EEF funds are used to provide professional development opportunities for teachers. ELAC has approved the use of these funds.
- LCFF monies are all tied to LCAP goals and approved by our leadership team and school site council.

See goals and budget pages as part of SPSA.

Fiscal support (EPC)

The site receives federal funding in the form of Title III and Title II. Fiscal decisions are constructed through ELAC and EL team meetings. All other funds come from LCFF. See goals and budget pages as part of SPSA.

Educational Partner Involvement

How, when, and with whom did the school consult as part of the planning process for this SPSA/Annual Review and Update?

Involvement Process for the SPSA and Annual Review and Update

August 31, 2021- Site Council meeting of the 2021-2022 school year. The School Site Council reviewed the goals, the actions, and discussion ensued. The SPSA Monitoring and Accountability Tool was sent to all stakeholders after the meeting to gather written feedback and ratings for discussion at our next meeting scheduled for September 21st, 2021. This tool will help us revise, guide, and monitor our progress throughout the year.

September 21, 2021- Site Council Meeting- Principal reviewed the SPSA in its entirety. – Accountability and Monitoring tool data was discussed with all stakeholders. She noted that evidence/comments are not mandatory but provide additional detail and insight that is helpful to her as she compiles all feedback on the SPSA. She requested that all SSC representatives submit the form by September 23 so all of the data may be compiled by the due date of September 24.

October 19, 2021- Site Council Meeting- Principal explained that part of our duty as an SSC is to monitor progress of implementation of our SPSA, i.e., our actions towards all of the goals we have laid out and the best way to track and report what we are doing. Comprehensive review of the SPSA monitoring and Accountability tool. Principal has started reaching out to faculty members to ask them to provide highlights at future SSC meetings. There will be a SEL highlight on what students are doing in Advisory, highlights on some of the new tools we are using such as NewsEla etc.

November 16th, 2021- Assistant Principal presented D/F data to the Site Council team from Quarter 1. Site council analyzed and discussed by grade level, socio economic status, ethnicity, EL, and SPED.

December- No meeting.

January 18, 2022- Ms. Sims presented student response data on SEL counselor presentations for all students during advisory. In addition to presenting data, she shared a small video lesson with the group so Site Council could get an idea of what students are experiencing during SEL time. Ms. Sims shared with the Site council group how they can access all SEL lessons.

February 22, 2022- Progress monitoring presentation from Nancy Joly Cause and Laura Detweiler on Whooo's Reading and NewsELA. Presentation included feedback from teachers and data on student implementation. ELOP presentation and feedback from Site Council on implementation. Reviewed with Site Council team our SPSA goals and whether to carry over our goals to match the LCAP timeline as well. LCAP cycle is 2021-2024. Redwood would keep our goals and re-write them on the same cycle as LCAP.

March 22, 2022- SPSA progress monitoring- Progress on Goal #2 and #5 and the implementation of IXL – Stacey Wasson gave a presentation on implementation of IXL. Key points from her summary and from the discussion are noted below.

Summary -

- IXL 3 major components- the Diagnostic, Recommended Skills and Specific Topics
- All but 9 students have taken the Diagnostic this year to date which is incredible. The diagnostic gives a lot of information including an overall score and strand scores.
- Overall progress for this school year so far CP 6th and 8th graders almost a full years' growth. Honors students were a bit lower especially in 8th grade, mostly because they have not spent much time on IXL because the course curriculum doesn't allow a lot of time to do IXL.
- Teacher engagement 9 out of 11 teachers use IXL regularly. In the last 2-3 weeks, these 2 teachers' students have not been on IXL as they have been focusing elsewhere.
- Teacher usage varies from 1 hour/week to 1hour/2 weeks, daily warmups, some teachers assign specific topics, some use IXL for suggestions for studying before a test or quiz, and teachers also use IXL to track student usage by time or topic.
- Redwood Middle School achievement to date we have answered almost 1 million questions just this school year. Students have spent 7000 hours on this split between school and home.

The overall recommendation from the Math Department was to continue using IXL for the 2022-2023 school year.

April- No SSC meeting

May 17th, 2022- Site Council Meeting- SPSA Action Analysis. Site council members reviewed actions attached to each goal and provided feedback. Any DAC groups were advised to meet separately to review actions as applicable to their DAC, and anyone who would like to have a separate meeting is welcome to discuss anything that would not have been shared today. Prior to the meeting, SSC members were assigned to different goals and asked to review these. Breakout groups were formed during this SSC meeting look at SPSA actions that are currently in place with analysis of what worked and what could be improved upon. This is an opportunity for us to determine the success of what we implemented this year. Principal assigned facilitators and notetakers for each breakout group with notetakers having ability to edit slides and note discussion points from the breakout session to be reviewed in the larger group. Detailed discussion points and recommended actions for each goal was documented for future reference in a Google Slides presentation.

August 30, 2022- Site Council Meeting- SPSA approval. Site council members reviewed all final actions and data (based on what was available). Site council members asked questions and provided suggestions. Site council members completed the accountability and monitoring tool on their own and sent back to the Principal for review and for discussion at the next site council meeting in September. SPSA was unanimously approved the 2022-2023 with the understanding that it is a fluid document and subject to change throughout the school year.

September 20, 2022- Shared updates regarding the SPSA: There are a couple of program changes. Rosetta Stone was used for ELL, and the school had planned to use this, but the administration looked at another powerful and successful program called Lexia. SPSA will be changed to Lexia from Rosetta Stone, the money applied to this program will not different. The school is also switching the sixth grade reading intervention program from Sonday to Rewards. Materials have already been ordered, such as student workbooks; this program requires more paper/pencil interaction, and teacher training is/will be provided. The money allocation is about the same. All interventions will be started a week later than previously noted because of these updates. October 3rd is the new start date. ¦

Conversation about the SPSA Monitoring and Accountability Tool. She thanked the SSC for its feedback, critiques, and questions and shared her screen with her notes and responses after reading the feedback. The school team looked at the feedback and decided that adding evidence, clarification, and intention is needed to fully present how the school is working toward meeting its goals and to fully address the SSC questions. For anything that was partially met, a four or five on the chart, the team moved on. If there was a 3 or below, the team is keeping it at the forefront, asking what more they can do, adding evidence, etc.

October 25, 2022- Comprehensive school safety plan was reviewed and approved by the SSC team.

November 29, 2022- Mental Health Continuum of services presentation. Dean of student services and counselor presented how the SPSA aligns to support our students with social emotional behavior support and what the school does when students require more support. SPSA goal #3 was reviewed. Tier 1, 2, and 3 universal supports were reviewed.

December- No meeting

January 17, 2023- Grade data is coming in and being reviewed, and the semester data is coming in three days and will be shared at a future meeting. There will be a department discussion, where they will look at grade distribution across all middle schools and departments, as well as other trends. This will happen before the end of January. There will be a follow-up staff meeting in February with semester data, and then the information will be shared with the SSC. There is a primary focus of looking at academic grades, even though we know a student is much more than their grades. All students in the sixth grade get a reading test and IXL tests to get grade-level data. Sometimes grades are an indicator of whether a kid is at grade level. ? Z. Snow brought up how this impacts grade, and finding this out in the beginning of the year is a goal for all grade level in the sixth grade early on. There was a UDL walk through with focus on co-teaching. The 8th grade English team is rocking it and doing a great job! Coteaching can be difficult but when it works it's successful.

February 21, 2023- Presentation on semester academic grade data. Departments held their second grade distribution discussions and considered many questions when looking at the data, including, What is our grade analysis across all students? Where are our grades? How are our students performing? How are we grading? These are hard conversations to have, and the dialogue around these discussions can be challenging and difficult. Data was looked at as a whole and then also broken down to help examine it in light of various factors; a Council discussion followed. Principal noted that the district is looking at grading for equity and grading for mastery – it's not about if you learn it but when you learn it. Leadership is mulling over a plan for incorporating these ideas next year. Guided Studies has been a highly successful program! ? or more of students in GS have increased their GPA, and their GPA increased on average by 157%! Some other successful interventions include reading intervention for 50 minutes a day for some sixth graders and a Study Hall during A period and sixth period.

March 31st- The proposed budget changes were submitted for approval at the May 2023 meeting. OTRM BUDGET CHANGES:

EDGE Field Trip- \$750.00 - 1200.00 Bus costs are more than expected; added an additional chaperone

Real Academy Field Trip- \$750.00 - \$0.00. CTE Grant Paid for the Field trip.

Teacher leaders- \$7,200 to \$4,320- Teacher leaders worked 6 months, not 10 months as originally planned

Inclusion Speaker- \$1500.00 to \$0. ASB Paid for the Inclusion Speaker

Viking Wishes- \$383- \$0 Between instructional dept budgets and PTSA, teacher supplies were all paid for.

Tech- Increase from \$1500.00 to \$2250.00

CAPS Subs \$5,500- \$4,600

SPED Transition Day- \$1000.00- \$800.00 only need three subs; not four

GATE- Funded by Instruction money. \$1000.00 to \$0.

ADDED- \$5,398 for Window replacement and tinting

ESR3- Other Uses Changes: Stemscopes \$\$\$ - \$0- Pilot paid for by publisher Reading Intervention Resources Sonday- Did not purchase. Resources selected by Reading intervention teachers - Changed from \$6,000 to \$3,000. Rosetta Stone- Purchased Lexia. Budget didn't change \$1500.00 Math Teacher Release Day- \$2000.00- 0 Funded by District office. Gates McGintie Increase from 1300.00 to 1438.00 NewsELA- 630 teacher training part of the 8400.00 MOVED- Lexia cost, Whoo's Reading, Reading Intervention Resources, Gates MacGintie- to LEARNING LOSS to make room for window charges

ESR3- Learning Loss Reading Intervention- Three sessions; not four 18,400- 13,800 Study Hall- 10,926- 8,000- Started in October 133 days of Study hall not 180

May 7, 2023- Site Council Meeting. Site Council team met and reviewed the 2023-2024 SPSA goals. Our Site Council team was divided into three groups. Site Council team members examined current and proposed goals in order to provide feedback. Small group notes were taken and revisions were taken into consideration. The Site Council group approved the goals moving forward and the goals will now be presented to Leadership for final revision. A small group of SSC members are meeting on June 5th for a study session to examine actions based on approved goals.

June 5, 2023- Small group of site council team members made up of five parents, three teachers, three admin, and one counselor met to review actions on proposed 2023-2024 goals. Notes were taken and all proposed ideas were taken into consideration.

June 6, 2023- Goals and actions reviewed at Leadership meeting and staff meeting. Time was allotted for staff feedback. Department chairs, after consultation with departments, added expenditures to a google sheet for next year's SPSA. Those requests are incorporated into our spending plan based on goals.

August 29th, 2023- Site Council reviewed the proposed actions/goals/money allocation for the 2023-2024 SPSA. Site Council members completed the SPSA Accountability and Monitoring tool with a partner and then each partnership shared their feedback with the group. The SPSA plan was approved by Site Council.

Resource Inequities

Briefly identify and describe any resource inequities identified as a result of the required needs assessment, as applicable.

Redwood students with IEP's were identified for ATSI in the areas of chronic absenteeism and academic progress in ELA and Math. Targeted actions throughout the SPSA for academic progress in ELA and Math include- access to grade level peers with additional co-teaching classes offered, quarterly review with SPED team of all students with IEP's checking progress on goals, access to grade level curriculum, academic grades, attendance, and involvement in student activities. Additionally, a SPED department member was identified this year to attend CAPS training, as a means to ensure that intervention and access to first grade level instruction is provided to all students with IEP's. Academic intervention in math through Advisory and reading through the elective wheel, will address all students, including students with IEP's. Specific attendance goals for all students with IEP's will be added if the students are identified as such. In addition to IEP goals, incentives such as weekly check in's with prizes will be consistent throughout the year. A more concerted effort to provide access to clubs and extra-curricular activities will be a focus as a means to encourage students to attend school.

	Stu	dent Enrollme	ent by Subgrou	р				
	Per	cent of Enrolli	ment	Number of Students				
Student Group	20-21	21-22	22-23	20-21	21-22	22-23		
American Indian	%	0.41%	0.6%		3	4		
African American	1.2%	1.65%	1.95%	9	12	13		
Asian	5.8%	5.49%	5.84%	44	40	39		
Filipino	2.1%	2.74%	1.95%	16	20	13		
Hispanic/Latino	36.2%	38.27%	38.17%	274	279	255		
Pacific Islander	%	0.14%	0.15%		1	1		
White	49.6%	45.27%	44.76%	375	330	299		
Multiple/No Response	5.0%	6.04%	6.59%	38	44	44		
		То	tal Enrollment	756	729	668		

Student Enrollment Enrollment By Student Group

Student Enrollment Enrollment By Grade Level

	Student Enrollment by Grade Level										
Questa	Number of Students										
Grade	20-21	21-22	22-23								
Grade 6	244	242	203								
Grade 7	254	237	239								
Grade 8	258	250	226								
Total Enrollment	756	729	668								

Conclusions based on this data:

1. 23-24 Declining enrollment every year continues to be a concern for Redwood Middle School

2. 23-24 Redwood's Hispanic/Latino population continues to rise and so it is critical that both cultural and linguistic needs of our Hispanic/Latino population are addressed through effective UDL teaching strategies, social emotional supports, and more culturally diverse literature and cross curricular curriculum.

Student Enrollment English Learner (EL) Enrollment

English Learner (EL) Enrollment											
	Num	ber of Stud	lents	Percent of Students							
Student Group	20-21	21-22	22-23	20-21	21-22	22-23					
English Learners	113	112	93	14.9%	15.4%	13.9%					
Fluent English Proficient (FEP)	127	117	114	16.8%	16.0%	17.1%					
Reclassified Fluent English Proficient (RFEP)	10			8.8%							

Conclusions based on this data:

- 1. 23-24 For the last three years, the enrollment of English Learners continues to remain steady.
- **2.** 23-24 Emphasis on English Language Acquisition and the Ilit curriculum needs to be a focus in daily instruction using UDL and removing barriers as a focus.
- **3.** 23-24 Our reclassification rate is consistently fluctuating. Continued focus on helping students reclassify through programs such as Achieve, ILit, and UDL strategies. Additionally, we are continuing with Lexia this year in place of Rosetta Stone in an effort to increase students fluency and language acquisition skills.

CAASPP Results English Language Arts/Literacy (All Students)

	Overall Participation for All Students													
Grade	# of St	udents E	nrolled	# of St	tudents 1	Fested	# of Students with Scores			% of Enrolled Students Tested				
Level	20-21	21-22	22-23	20-21	21-22	22-23	20-21	21-22	22-23	20-21	21-22	22-23		
Grade 6	236	238	203	0	230	197	0	230	197	0.0	96.6	97.0		
Grade 7	252	232	239	0	225	232	0	225	232	0.0	97.0	97.1		
Grade 8	256	247	226	0	237	223	0	237	223	0.0	96.0	98.7		
All Grades	744	717	668	0	692	652	0	692	652	0.0	96.5	97.6		

The "% of Enrolled Students Tested" showing in this table is not the same as "Participation Rate" for federal accountability purposes.

	Overall Achievement for All Students														
Grade	Mean Scale Score			% Standard Exceeded			% Standard Met			% Standard Nearly Met			% Standard Not Met		
Level	20-21	21-22	22-23	20-21	21-22	22-23	20-21	21-22	22-23	20-21	21-22	22-23	20-21	21-22	22-23
Grade 6		2561.	2571.		30.43	33.0		35.65	35.0		20.87	18.3		13.04	13.7
Grade 7		2568.	2598.		24.89	30.2		34.22	39.2		21.33	20.7		19.56	9.9
Grade 8		2591.	2598.		27.00	27.8		32.49	35.0		23.63	21.1		16.88	16.1
All Grades	N/A	N/A	N/A		27.46	30.2		34.10	36.5		21.97	20.1		16.47	13.2

Reading Demonstrating understanding of literary and non-fictional texts												
% Above Standard % At or Near Standard % Below Stand												
Grade Level	20-21	21-22	22-23	20-21	21-22	22-23	20-21	21-22	22-23			
Grade 6		28.70			58.70			12.61				
Grade 7		24.89			60.44			14.67				
Grade 8		29.11			54.43			16.46				
All Grades		27.60			57.80			14.60				

Writing Producing clear and purposeful writing												
Crade Level % Above Standard % At or Near Standard % Below Standard												
Grade Level	20-21	21-22	22-23	20-21	21-22	22-23	20-21	21-22	22-23			
Grade 6		22.81			58.33			18.86				
Grade 7		31.39			46.19			22.42				
Grade 8		29.96			48.10			21.94				
All Grades		28.05			50.87			21.08				

Listening Demonstrating effective communication skills											
% Above Standard % At or Near Standard % Below Standard											
Grade Level	20-21	21-22	22-23	20-21	21-22	22-23	20-21	21-22	22-23		
Grade 6		20.43			70.43			9.13			
Grade 7		15.11			72.44			12.44			
Grade 8		18.57			72.15			9.28			
All Grades		18.06			71.68			10.26			

Research/Inquiry Investigating, analyzing, and presenting information													
% Above Standard % At or Near Standard % Below Standard													
Grade Level 20-21 21-22 22-23 20-21 21-22 22-23 20-21 21-22													
Grade 6		29.13			60.43			10.43					
Grade 7		25.78			58.67			15.56					
Grade 8		25.74			64.56			9.70					
All Grades		26.88			61.27			11.85					

Conclusions based on this data:

- 1. CAASPP participation rates either remain consistent or increased in 2022-2023.
- **2.** Our CAASPP scores in ELA improved at all three grade levels. 6th grade improved by 3%, 7th grade improved by 10%, and 8th grade improved by 3% in overall growth.
- 3. Overall, 5% there was a 5% growth in the number of students who score at proficient or above in ELA schoolwide.

CAASPP Results Mathematics (All Students)

	Overall Participation for All Students													
Grade	# of St	of Students Enrolled			tudents 1	Fested	# of Students with Scores			% of Enrolled Students Tested				
Level	20-21	21-22	22-23	20-21	21-22	22-23	20-21	21-22	22-23	20-21	21-22	22-23		
Grade 6	236	238	203	0	231	197	0	231	197	0.0	97.1	97.0		
Grade 7	252	232	239	0	223	232	0	223	232	0.0	96.1	97.1		
Grade 8	256	247	226	0	239	224	0	238	224	0.0	96.8	99.1		
All Grades	744	717	668	0	693	653	0	692	653	0.0	96.7	97.8		

* The "% of Enrolled Students Tested" showing in this table is not the same as "Participation Rate" for federal accountability purposes.

				C	Overall	Achiev	ement	for All	Studer	nts					
Grade	Mean	Scale	Score		Standa xceede		% St	andard	l Met	% Sta	ndard I Met	Nearly	% St	andarc Met	l Not
Level	20-21	21-22	22-23	20-21	21-22	22-23	20-21	21-22	22-23	20-21	21-22	22-23	20-21	21-22	22-23
Grade 6		2547.	2539.		26.41	25.4		24.24	21.3		26.84	29.4		22.51	23.9
Grade 7		2552.	2568.		26.91	28.4		15.70	22.8		29.60	26.3		27.80	22.4
Grade 8		2552.	2568.		26.89	29.5		13.03	13.8		21.01	21.9		39.08	34.8
All Grades	N/A	N/A	N/A		26.73	27.9		17.63	19.3		25.72	25.7		29.91	27.1

	Applying			ocedures cepts and	: d procedi	ures	-							
Grade Level % Above Standard % At or Near Standard % Below Standard														
Grade Level	20-21	21-22	22-23	20-21	21-22	22-23	20-21	21-22	22-23					
Grade 6		29.44			49.35			21.21						
Grade 7		28.70			43.95			27.35						
Grade 8		28.15			39.92			31.93						
All Grades		28.76			44.36			26.88						

Using appropriate		em Solvin I strategie					cal probl	ems	
	% At	ove Stan	dard	% At o	r Near St	andard	% Ве	elow Stan	dard
Grade Level	20-21	21-22	22-23	20-21	21-22	22-23	20-21	21-22	22-23
Grade 6		20.78			51.95			27.27	
Grade 7		22.87			53.36			23.77	
Grade 8		20.59			50.00			29.41	
All Grades		21.39			51.73			26.88	

Demo	onstrating		inicating			clusions								
Grade Level % Above Standard % At or Near Standard % Below Standard														
Grade Level	20-21	21-22	22-23	20-21	21-22	22-23	20-21	21-22	22-23					
Grade 6		22.08			61.90			16.02						
Grade 7		22.42			59.64			17.94						
Grade 8		18.91			61.76			19.33						
All Grades		21.10			61.13			17.77						

Conclusions based on this data:

- 1. 2022-2023- Redwood's overall participation on the CAASPP test increased.
- 2. In 6th grade, the percentage of students who score proficient or above dropped 4% from 50% to 46%. In 7th grade, the percentage of students who scored proficient or above increased by 8% from 43% to 51%. In 8th grade, the percentage of students who score proficient or above increased by 4% from 40% to 44%.
- 3. Overall level of achievement for all three grade levels, increased approximately 2%.

ELPAC Results

		Nu	mber of	ELPAC Students		ive Asse an Scale			tudents					
Grade		Overall		Ora	al Langua	age	Writt	en Lang	uage	-	lumber o dents Te	-		
Level	vel 20-21 21-22 22-23 20-21 21-22 22-23 20-21 21-22 22-23 20-21 21-22 22-23													
6	1536.2	1515.4	1514.0	1532.9	1510.4	1507.7	1539.0	1519.9	1519.7	43	34	26		
7	1551.4	1527.6	1528.7	1545.8	1526.5	1527.6	1556.5	1528.3	1529.4	35	41	30		
8	1547.2	1550.9	1557.5	1539.6	1536.7	1557.5	1554.0	1564.5	1548.2	28	26	32		
All Grades										106	101	88		

		Pe	rcentag	ge of St	udents		all Lan ch Perf		ce Leve	el for A	ll Stud	ents			
Grade		Level 4	L		Level 3	5		Level 2	2		Level 1			al Num Studer	
Level	20-21	21-22	22-23	20-21	21-22	22-23	20-21	21-22	22-23	20-21	21-22	22-23	20-21	21-22	22-23
6	23.81	11.76	6.67	35.71	38.24	30.77	21.43	29.41	47.62	19.05	20.59	23.08	42	34	26
7	37.14	12.20	26.67	34.29	46.34	35.90	20.00	26.83	33.33	8.57	14.63	38.46	35	41	30
8	21.43	15.38	66.67	46.43	61.54	33.33	25.00	7.69	19.05	7.14	15.38	38.46	28	26	32
All Grades	27.62	12.87	17.05	38.10	47.52	44.32	21.90	22.77	23.86	12.38	16.83	14.77	105	101	88

		Pe	rcentag	ge of Si	tudents		l Lang ch Perf		ce Leve	el for A	II Stud	ents			
Grade		Level 4	L		Level 3	;		Level 2	2		Level 1			al Num Studer	
Level	20-21	21-22	22-23	20-21	21-22	22-23	20-21	21-22	22-23	20-21	21-22	22-23	20-21	21-22	22-23
6	30.95	32.35		35.71	38.24		23.81	14.71		9.52	14.71		42	34	
7	40.00	26.83		45.71	48.78		8.57	9.76		5.71	14.63		35	41	
8	28.57	26.92		57.14	50.00		7.14	11.54		7.14	11.54		28	26	
All Grades	33.33	28.71		44.76	45.54		14.29	11.88		7.62	13.86		105	101	

		Pe	rcenta	ge of S	tudents		en Lan ch Perf		ce Leve	el for A	II Stud	ents			
Grade		Level 4	Ļ		Level 3	5		Level 2	2		Level 1			al Num Studer	
Level	20-21	21-22	22-23	20-21	21-22	22-23	20-21	21-22	22-23	20-21	21-22	22-23	20-21	21-22	22-23
6	11.90	5.88		30.95	26.47		28.57	29.41		28.57	38.24		42	34	
7	14.29	7.32		37.14	21.95		34.29	43.90		14.29	26.83		35	41	
8	17.86	15.38		25.00	38.46		42.86	30.77		14.29	15.38		28	26	
All Grades	14.29	8.91		31.43	27.72		34.29	35.64		20.00	27.72		105	101	

		Percent	age of Si	tudents I		ing Doma in Perfoi		_evel for	All Stud	ents		
Grade	Wel	ll Develo	ped	Somew	/hat/Mod	lerately	E	Beginnin	g		tal Numb f Studen	
Level	20-21	21-22	22-23	20-21	21-22	22-23	20-21	21-22	22-23	20-21	21-22	22-23
6	33.33	17.65		50.00	64.71		16.67	17.65		42	34	
7	23.53	17.07		61.76	63.41		14.71	19.51		34	41	
8	25.00	11.54		64.29	73.08		10.71	15.38		28	26	
All Grades	27.88	15.84		57.69	66.34		14.42	17.82		104	101	

		Percent	age of Si	tudents I		ing Dom in Perfoi		_evel for	All Stud	ents		
Grade	Wel	ll Develo	ped	Somew	/hat/Mod	lerately	E	Beginnin	g	_	tal Numb f Student	-
Level	20-21	21-22	22-23	20-21	21-22	22-23	20-21	21-22	22-23	20-21	21-22	22-23
6	52.38	52.94		30.95	29.41		16.67	17.65		42	34	
7	65.71	48.78		28.57	34.15		5.71	17.07		35	41	
8	53.57	57.69		35.71	30.77		10.71	11.54		28	26	
All Grades	57.14	52.48		31.43	31.68		11.43	15.84		105	101	

		Percent	age of S	tudents I		ng Doma in Perfoi		_evel for	All Stud	ents			
Grade	Wel	ll Develo	ped	Somew	/hat/Mod	lerately	E	Beginnin	g		tal Numb f Student		
Level	20-21 21-22 22-23 20-21 21-22 22-23 20-21 21-22 22-23 20-21 21-22 22-23												
6	14.29	2.94		40.48	47.06		45.24	50.00		42	34		
7	34.29	7.32		37.14	48.78		28.57	43.90		35	41		
8	28.57	23.08		28.57	42.31		42.86	34.62		28	26		
All Grades	24.76	9.90		36.19	46.53		39.05	43.56		105	101		

		Percent	age of S	tudents I		ng Doma in Perfoi		_evel for	All Stud	ents		
Grade	We	ll Develo	ped	Somew	/hat/Mod	lerately	E	Beginnin	g		tal Numb f Student	
Level	20-21	21-22	22-23	20-21	21-22	22-23	20-21	21-22	22-23	20-21	21-22	22-23
6	19.05	8.82		69.05	76.47		11.90	14.71		42	34	
7	11.76	2.44		79.41	80.49		8.82	17.07		34	41	
8	0.00	3.85		92.86	88.46		7.14	7.69		28	26	
All Grades	11.54	4.95		78.85	81.19		9.62	13.86		104	101	

Conclusions based on this data:

- **1.** 22-23 the overall number of students being tested is decreasing slightly from 101 to 88.
- 2. 22-23 our 6th and 7th grade Redwood students testing in the Level 1 and 2 category are increasing significantly. A possible conclusion could be an increase in newcomers.

Student Population

For the past two years, many state and federal accountability requirements were waived or adjusted due to the impact of the COVID-19 pandemic on LEAs, schools, and students. Beginning with the 2021-22 school year, the requirements to hold schools and districts accountable for student outcomes has returned with the release of the 2022 California School Dashboard (Dashboard). The Every Student Succeeds Act is requiring all states to determine schools eligible for support. Similarly, under state law, Assembly Bill (AB) 130, which was signed into law in 2021, mandates the return of the Dashboard using only current year performance data to determine LEAs for support. Therefore, to meet this state requirement, only the 2021-22 school year data will be reported on the 2022 Dashboard for state indicators. (Data for Change [or the difference from prior year] and performance colors will not be reported.)

This section provides information about the school's student population.

2021-22 Student Population							
Total Enrollment	Socioeconomically Disadvantaged	English Learners	Foster Youth				
729	28.3	15.4	Students whose well being is the responsibility of a court.				
Total Number of Students enrolled in Redwood Middle School.	Students who are eligible for free or reduced priced meals; or have parents/guardians who did not receive a high school diploma.	Students who are learning to communicate effectively in English, typically requiring instruction in both the English Language and in their academic courses.					

2021-22 Enrollment for All Students/Student Group					
Student Group	Total	Percentage			
English Learners	112	15.4			
Foster Youth					
Homeless	10	1.4			
Socioeconomically Disadvantaged	206	28.3			
Students with Disabilities	79	10.8			

Enrollment by Race/Ethnicity						
Student Group	Total	Percentage				
African American	12	1.6				
American Indian	3	0.4				
Asian	40	5.5				
Filipino	20	2.7				
Hispanic	279	38.3				
Two or More Races	44	6.0				
Pacific Islander	1	0.1				
White	330	45.3				

Conclusions based on this data:

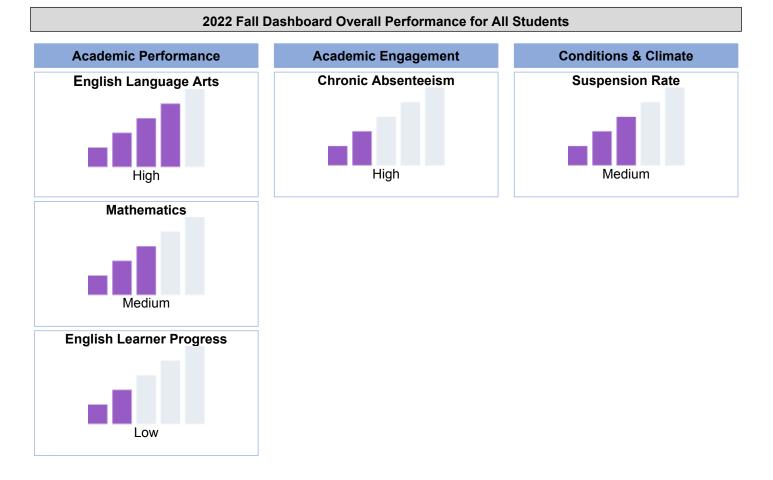
- 1. 28% of Redwood students are socioeconomically disadvantaged. This number has increased dramatically in the last 5 years.
- 2. Enrollment continues to decline.
- **3.** 15% of our students require EL services to adequately access their education.

Overall Performance

Due to the COVID-19 pandemic, state law allows the 2022 Dashboard to only display the most current year of data (also known as Status). For this year only, performance levels will be reported using one of five Status levels (ranging from Very High, High, Medium, Low, and Very Low) for state measures. Please note that the Status levels associated with the Chronic Absenteeism and Suspension Rate Indicators are reversed (ranging from Very Low, Low, Medium, High, and Very High). Information regarding this year's Dashboard data is available within the <u>Dashboard Communications Toolkit</u>.

Because performance on state measures is based on current year (i.e., 2021-22) results only for the 2022 Dashboard, the color dials have been replaced with one of five Status levels (ranging from Very High, High, Medium, Low, and Very Low).





Conclusions based on this data:


- 1. 2002 Based on the overall performance, our students are maintaining or performing above standard in English Language Arts.
- 2. 2022 Based on the overall performance, our students are maintaining the standard in Math.

3. 2022 Chronic absenteeism and English learner progress are areas of growth and significant attention moving into the 2023-2024 school year.

Academic Performance English Language Arts

Due to the COVID-19 pandemic, state law allows the 2022 Dashboard to only display the most current year of data (also known as Status). For this year only, performance levels will be reported using one of five Status levels (ranging from Very High, High, Medium, Low, and Very Low) for state measures. Please note that the Status levels associated with the Chronic Absenteeism and Suspension Rate Indicators are reversed (ranging from Very Low, Low, Medium, High, and Very High). Information regarding this year's Dashboard data is available within the <u>Dashboard Communications Toolkit</u>.

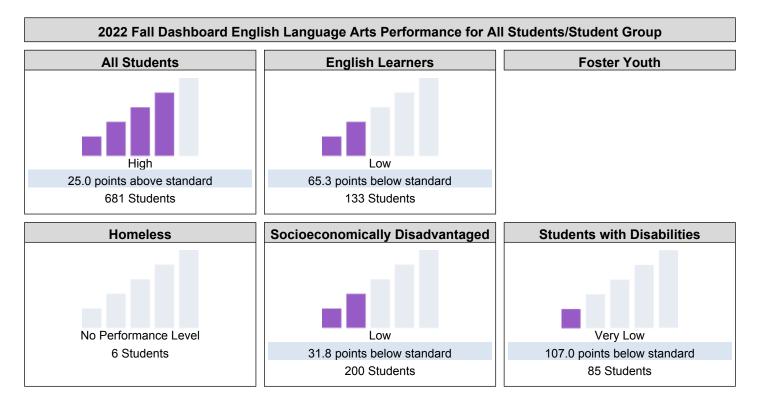
Because performance on state measures is based on current year (i.e., 2021-22) results only for the 2022 Dashboard, the color dials have been replaced with one of five Status levels (ranging from Very High, High, Medium, Low, and Very Low).

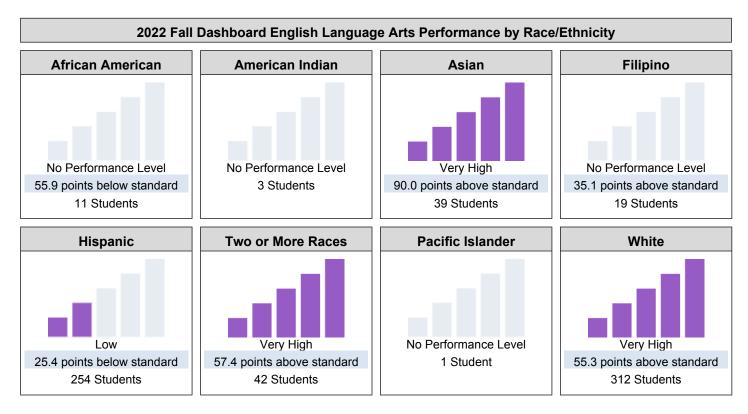


This section provides number of student groups in each level.

2022 Fall Dashboard English Language Arts Equity Report						
Very Low	Low	Medium	High	Very High		
1	3	0	0	3		

This section provides a view of how well students are meeting grade-level standards on the English Language Arts assessment. This measure is based on student performance on either the Smarter Balanced Summative Assessment or the California Alternate Assessment, which is taken annually by students in grades 3–8 and grade 11.





This section provides additional information on distance from standard for current English learners, prior or Reclassified English learners, and English Only students in English Language Arts.

2022 Fall Dashboard English Language Arts Data Comparisons for English Learners				
Current English Learner	Reclassified English Learners	English Only		
105.3 points below standard	2.3 points below standard	46.5 points above standard		
84 Students	50 Students	465 Students		

- 1. 2022 Overall, Redwood students are performing 25 points above the state standard.
- 2. 2022 Redwood's students with disabilities, English Learners, and Socioeconomically disadvantaged students scored below the state average.
- **3.** 2022 Redwood's current English Learners are achieving below the standard.

Academic Performance Mathematics

Due to the COVID-19 pandemic, state law allows the 2022 Dashboard to only display the most current year of data (also known as Status). For this year only, performance levels will be reported using one of five Status levels (ranging from Very High, High, Medium, Low, and Very Low) for state measures. Please note that the Status levels associated with the Chronic Absenteeism and Suspension Rate Indicators are reversed (ranging from Very Low, Low, Medium, High, and Very High). Information regarding this year's Dashboard data is available within the <u>Dashboard Communications Toolkit</u>.

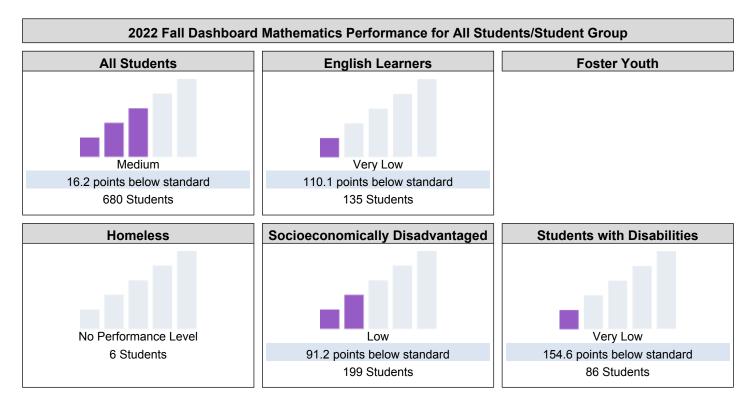
Because performance on state measures is based on current year (i.e., 2021-22) results only for the 2022 Dashboard, the color dials have been replaced with one of five Status levels (ranging from Very High, High, Medium, Low, and Very Low).

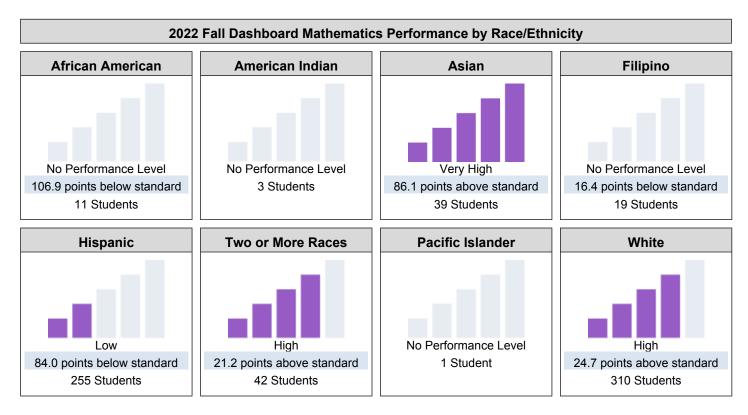


This section provides number of student groups in each level.

2022 Fall Dashboard Mathematics Equity Report							
Very Low	Very Low Medium High Very High						
2	2	0	2	1			

This section provides a view of how well students are meeting grade-level standards on the Mathematics assessment. This measure is based on student performance either on the Smarter Balanced Summative Assessment or the California Alternate Assessment, which is taken annually by students in grades 3–8 and grade 11.





This section provides additional information on distance from standard for current English learners, prior or Reclassified English learners, and English Only students in mathematics

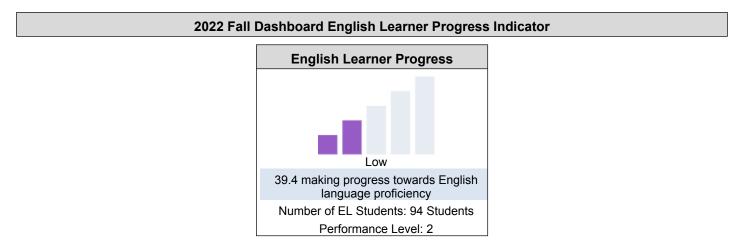
2022 Fall Dashboa	2022 Fall Dashboard Mathematics Data Comparisons for English Learners				
Current English Learner	Reclassified English Learners	English Only			
148.7 points below standard 85 Students	48.5 points below standard 51 Students	8.0 points above standard 462 Students			

- 1. 2022 Redwood students are scoring 16.2 points overall below standard.
- **2.** 2022 Redwood English Learners, students with disabilities and low socio-economically disadvantaged are scoring significantly below the standard.

Academic Performance English Learner Progress

Due to the COVID-19 pandemic, state law allows the 2022 Dashboard to only display the most current year of data (also known as Status). For this year only, performance levels will be reported using one of five Status levels (ranging from Very High, High, Medium, Low, and Very Low) for state measures. Please note that the Status levels associated with the Chronic Absenteeism and Suspension Rate Indicators are reversed (ranging from Very Low, Low, Medium, High, and Very High). Information regarding this year's Dashboard data is available within the <u>Dashboard Communications Toolkit</u>.

This section provides information on the percentage of current EL students making progress towards English language proficiency or maintaining the highest level.



This section provides a view of the percentage of current EL students who progressed at least one ELPI level, maintained ELPI level 4, maintained lower ELPI levels (i.e, levels 1, 2L, 2H, 3L, or 3H), or decreased at least one ELPI Level.

2022 Fall Dashboard Student English Language Acquisition Results						
Decreased One ELPI LevelMaintained ELPI Level 1, 2L, 2H, 3L, or 3HMaintained ELPI Level 4Progressed At Least One ELPI Level						
22.3%	38.3%	7.4%	31.9%			

- 1. 2022 31% of English learner Redwood students progressed at least one ELPI level, while 22% decreased one ELPI level.
- 2. 2022, 38% of our students maintained their current ELPI level.
- 3. 2022 Overall, 39% of our EL students are making progress towards English Language Proficiency.

Academic Performance College/Career Report

College/Career data provides information on whether high school students are prepared for success after graduation based on measures like graduation rate, performance on state tests, and college credit courses. College/Career data was not reported in 2022.

Conclusions based on this data:

1. N/A

Academic Engagement Chronic Absenteeism

Due to the COVID-19 pandemic, state law allows the 2022 Dashboard to only display the most current year of data (also known as Status). For this year only, performance levels will be reported using one of five Status levels (ranging from Very High, High, Medium, Low, and Very Low) for state measures. Please note that the Status levels associated with the Chronic Absenteeism and Suspension Rate Indicators are reversed (ranging from Very Low, Low, Medium, High, and Very High). Information regarding this year's Dashboard data is available within the Dashboard Communications Toolkit.


Because performance on state measures is based on current year (i.e., 2021-22) results only for the 2022 Dashboard, the color dials have been replaced with one of five Status levels (ranging from Very High, High, Medium, Low, and Very Low).



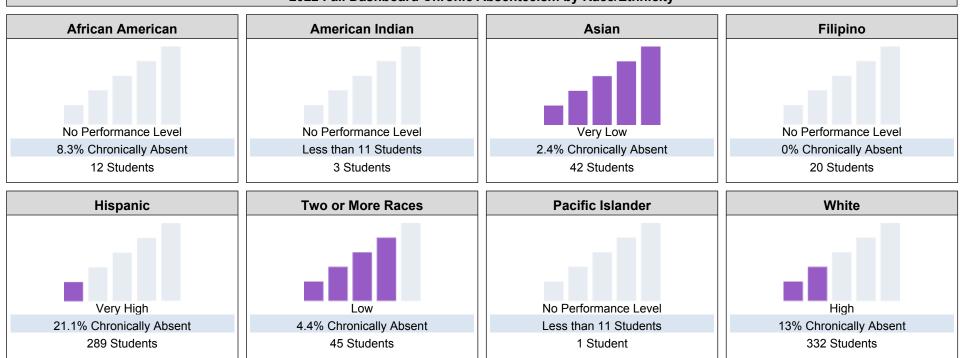
This section provides number of student groups in each level.

2022 Fall Dashboard Chronic Absenteeism Equity Report						
Very High High Medium Low Very Low						
4	1	0	1	1		

This section provides information about the percentage of students in kindergarten through grade 8 who are absent 10 percent or more of the instructional days they were enrolled.



2022 Fall Dashboard Chronic Absenteeism for All Students/Student Group



2022 Fall Dashboard Chronic Absenteeism by Race/Ethnicity

- 1. 2022 Overall, Redwood absenteeism was high.
- 2. 2022 Our most at risk for chronic absenteeism are our English Language Learners, low socioeconomic status students, and our students with disabilities.

Academic Engagement Graduation Rate

Due to the COVID-19 pandemic, state law allows the 2022 Dashboard to only display the most current year of data (also known as Status). For this year only, performance levels will be reported using one of five Status levels (ranging from Very High, High, Medium, Low, and Very Low) for state measures. Please note that the Status levels associated with the Chronic Absenteeism and Suspension Rate Indicators are reversed (ranging from Very Low, Low, Medium, High, and Very High). Information regarding this year's Dashboard data is available within the Dashboard Communications Toolkit.

Very Low Lowest Performance	Low	w Mediur		High	Very High Highest Performance		
This section provides number of studen							
	2022 Fa	II Dashboard Gradua	tion Rate Equi	ty Report			
Very Low	Low	Mediur	m	High	Very High		
This section provides information about	This section provides information about students completing high school, which includes students who receive a standard high school diploma. 2022 Fall Dashboard Graduation Rate for All Students/Student Group						
All Students		English Lea	arners		Foster Youth		
Homeless		Socioeconomically	Disadvantage	d S	Students with Disabilities		
2022 Fall Dashboard Graduation Rate by Race/Ethnicity							
African American	Americar	American Indian		Asian	Filipino		
Hispanic	Two or Mo	re Races	Pacif	ic Islander	White		

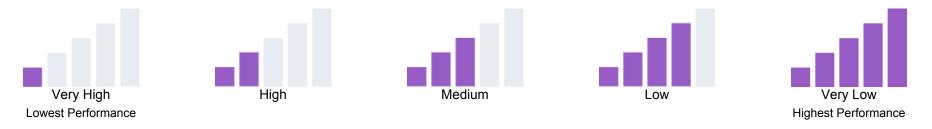
Conclusions based on this data:

1. N/A


Conditions & Climate Suspension Rate

Due to the COVID-19 pandemic, state law allows the 2022 Dashboard to only display the most current year of data (also known as Status). For this year only, performance levels will be reported using one of five Status levels (ranging from Very High, High, Medium, Low, and Very Low) for state measures. Please note that the Status levels associated with the Chronic Absenteeism and Suspension Rate Indicators are reversed (ranging from Very Low, Low, Medium, High, and Very High). Information regarding this year's Dashboard data is available within the Dashboard Communications Toolkit.

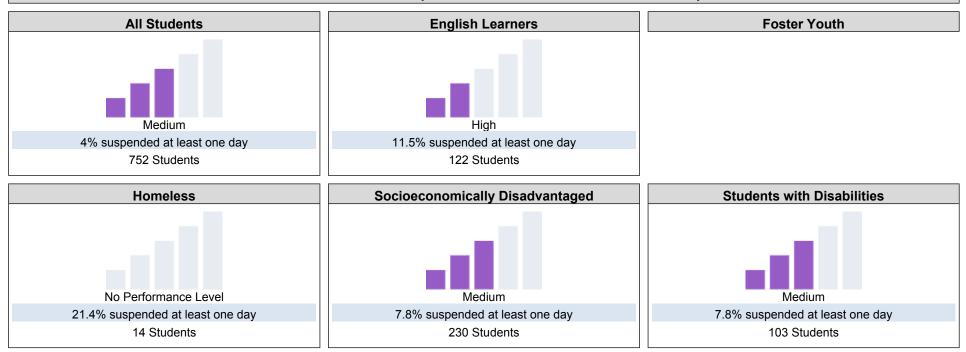
Because performance on state measures is based on current year (i.e., 2021-22) results only for the 2022 Dashboard, the color dials have been replaced with one of five Status levels (ranging from Very High, High, Medium, Low, and Very Low).



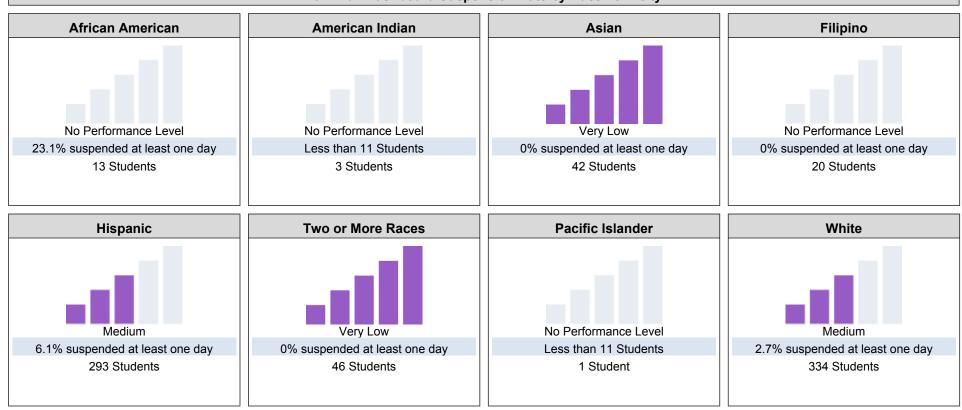
This section provides number of student groups in each level.



This section provides information about the percentage of students in kindergarten through grade 12 who have been suspended at least once in a given school year. Students who are suspended multiple times are only counted once.



2022 Fall Dashboard Suspension Rate for All Students/Student Group



2022 Fall Dashboard Suspension Rate by Race/Ethnicity

- 1. 2022 Overall, the suspension rate for Redwood Middle School is 4% of the student body registering Redwood in the medium category for suspension.
- 2. 2022 Our English Learners are suspended at a higher rate than any other subgroup.

Goals, Strategies, & Proposed Expenditures

Complete a copy of the following table for each of the school's goals. Duplicate the table as needed.

Goal Subject

Improve English Language Arts and Mathematic student acheivement through targeted instruction, supports, and teacher professional development

LEA/LCAP Goal

CVUSD LCAP GOAL 1: Implement targeted actions and services that support positive student outcomes

CVUSD LCAP GOAL 2: Ensure highly qualified and effective staff are provided with targeted professional learning and have an understanding that all job responsibilities are structured to support positive student outcomes

Goal 1

Implement targeted actions that support positive student outcomes with academic achievement for all students.

Increase by 2% the overall number of students (disaggregated by SWD, SED, EL, GATE, Hispanic, and African American) who meet or exceed the standard on CAASPP math in grades 6, 7 and 8 level during the 2023-2024 school year.

Increase by 2% the overall number of students (disaggregated by SWD, SED, EL, GATE Hispanic, and African American) who meet or exceed the standard on CAASPP English Language Arts in grades 6, 7 and 8 level during the 2023-2024 school year.

Increase by 2% the overall number of students (disaggregated by SWD, SED, EL, GATE, Hispanic, and African American) earning Renaissance at least one semester in each grade level during the 2023 - 2024 school year.

Decrease the overall number of D's and F's in Semester 1 and 2 by 2% for each content area and grade level (disaggregated by SWD, SED, EL, GATE, Hispanic, and African American)) during the 2023-2024 school year as compared to the 2022-2023 school year.

70% of students receiving intervention in math will pass their math class.

70% of students receiving intervention in guided studies will pass all their classes with a D or higher.

Increase by 2% the overall number of students (disaggregated by SWD, SED, EL, GATE, Hispanic, and African American) earning Honor Roll at least one semester in each grade level during the 2023 - 2024 school year.

Increase by 2% the overall number of students (disaggregated by SWD, SED, EL, GATE, Hispanic, and African American) earning Principal's Achievement Award at the end of the student's 8th grade year during the 2023 - 2024 school year.

Identified Need

Students within the targeted populations demonstrate an achievement gap when compared to the overall academic achievement on the ELA and Math portion of the CAASPP.

In addition, based on academic grades, there is an identified need schoolwide based on D/F data disaggregated by EL, SED, SWD, Hispanic/Latino, and African American students.

Annual Measurable Outcomes

Metric/Indicator	Baseline/Actual Outcome	Expected Outcome
Overall CAASPP ELA scores	CAASPP- ELA	6th Grade- 2% overall growth SWD- 2% overall growth
Grade 6, CAASPP ELA scores	ELA Overall 6th grade 60%	SED- 2% overall growth
Grade 7, CAASPP ELA scores Grade 8, CAASPP ELA scores	Met or Exceeded Standard ELA Overall 7th grade 61%	EL- 2% overall growth
	Met or Exceeded Standard	7th Grade- 2% overall growth
SWD CAASPP ELA scores- Identified	ELA Overall 8th grade 60%	SWD- 2% overall growth
ATSI Need	Met or Exceeded Standard	SED- 2% overall growth
SED CAASPP ELA scores		EL- 2% overall growth
EL CAASPP ELA scores	Students with disabilities 13%	
	Met or Exceeded Standard	8th Grade- 2% overall growth
Academic Grades	English Language Learners 7%	SWD- 2% overall growth
	Met or Exceeded Standard	SED- 2% overall growth
Overall CAASPP Math scores	Black 17%	EL- 2% overall growth
	Met or Exceeded Standard	
Grade 6, CAASPP Math scores	Hispanic/Latino 42%	
Grade 7, CAASPP Math scores	Met or Exceeded Standard	
Grade 8, CAASPP Math scores	Socio Econ Disadvantaged 37%	
	Met or Exceeded Standard	

Metric/Indicator	Baseline/Actual Outcome	Expected Outcome
SWD CAASPP Math scores- Identified ATSI Need SED CAASPP Math scores	Homeless 0% Met or Exceeded Standard	
EL CAASPP Math scores	Semester 2 D/F Data 2023	
Academic Grades across academic subject levels	Students w/ at least 1 D or F 215 30% Students w/ 1 D or F 72 10% Students w/ 2 Ds or Fs 58 8%	
Renaissance Award percentages	Students w/ 3 Ds or Fs 39 5% Students w/ 4 Ds or Fs 32 4%	
Grades based on students receiving intervention based on ATSI need	Students w/ 5 Ds or Fs 10 1% Students w/ 6 Ds or Fs 5 0.06	
Guided studies grades and grade level mastery- Students with disabilities will have access to this course based on identified ATSI	6th graders w/ at least 1 D/F (n=) 56 24% 7th graders w/ at least 1 D/F (n=) 87 38% 8th graders w/ at least 1 D/F (n=) 76 31%	
Principal's achievement recognition	Target Populations Students w/ Disabilities with at least 1 D/F 53%	
	Students w/ at least 1 D/F & is EL 73%	
	Students w/ at least 1 D/F & is RFEP 35%	
	Students w/ at least 1 D/F & is Hispanic 52%	
	Students w/ at least 1 D/F & is African- American or Black 40%	
	Students w/ at least 1 D/F & is Homeless or Foster 55%	
	Students w/ at least 1 D/F & is Socioeconomically Disadvantaged 52%	
	2019 8th grade English met or exceeded 61%	
	2022 8th grade math met or exceeded 59%	

2% drop in overall 8th grade English achievement scores (data not longitudinal)2019 7th grade English met or exceeded 61% 2022 7th grade English met or exceeded 58%3% drop in overall 7th grade English achievement scores (data not longitudinal)2019 6th grade English met or exceeded 62% 2022 6th grade English met or exceeded 65%3% increase in overall 6th grade English achievement scores (data not longitudinal)CAASPP MATHMath Overall 6th grade Met or Exceeded Standard Math Overall 7th grade51% 43% 40% 40%Students with disabilities Met or Exceeded Standard English Language Learners Black9% 4% 4% 8% Met or Exceeded Standard 48%	

Metric/Indicator	Baseline/Actual Outcome		Expected Outcome
	Socio Econ Disadvantaged Met or Exceeded Standard Homeless Met or Exceeded Standard	9% 0%	
	Semester 2 D/F Data 2023 Students w/ at least 1 D or F 215 Students w/ 1 D or F 72 10% Students w/ 2 Ds or Fs 58 8%	30%	
	Students w/ 3 Ds or Fs 39 5% Students w/ 4 Ds or Fs 32 4% Students w/ 5 Ds or Fs 10 1% Students w/ 6 Ds or Fs 5 0.06		
	6th graders w/ at least 1 D/F (n=) 7th graders w/ at least 1 D/F (n=) 8th graders w/ at least 1 D/F (n=) Target Populations	87 38%	
	Students w/ Disabilities with at le 53% Students w/ at least 1 D/F & is El 73% Students w/ at least 1 D/F & is RI	-	
	Students w/ at least 1 D/F & is Ri 35% Students w/ at least 1 D/F & is Hi 52% Students w/ at least 1 D/F & is Af American or Black 40%	spanic	
	Students w/ at least 1 D/F & is Ho or Foster 55% Students w/ at least 1 D/F & is Socioeconomically Disadvantage		

Metric/Indicator	Baseline/Actual Outcome	Expected Outcome
	 2019 8th grade math met or exceeded 51% 2022 8th grade math met or exceeded 39% 12% drop in overall 8th grade math achievement scores (data not longitudinal) 2019 7th grade math met or exceeded 46% 2022 7th grade math met or exceeded 	
	 31% 5% drop in overall 7th grade math achievement scores (data not longitudinal) 2019 6th grade math met or exceeded 47% 2022 6th grade math met or exceeded 50% 	
	3% increase in overall 6th grade math achievement scores (data not longitudinal)	

Complete a copy of the Strategy/Activity table for each of the school's strategies/activities. Duplicate the table, including Proposed Expenditures, as needed.

Actions to be Taken	Person(s)	Proposed Expenditure(s)				
to Reach This Goal	Timeline	Responsible	Description	Туре	Funding Source	Amount

Actions to be Taken		Person(s)		Proposed Expe	enditure(s)	
to Reach This Goal	Timeline	Responsible	Description	Туре	Funding Source	Amount
Teacher requested supplementary resources that directly align with improving instructional practices. The supplementary resources will be implemented in all classrooms to help improve academic achievement for all students with specific materials purchased to supplement all our student populations (SED, EL, and SWD).	June 2024	Administration Department Chairs Teachers	Viking Wishes program permits teachers to purchase supplementary materials to support the achievement and learning of all students specifically our student populations (SED, EL, and SWD). Teachers have purchased programs such as Spelling City, Scholastic magazines, online subscriptions, technology needs, and music software.	4000-4999: Books And Supplies	Donations	0
			School will pay for teachers to access the TPT (teachers pay teachers) website for lessons and supplementary materials.	5000-5999: Services And Other Operating Expenditures	0TRM	1,165
				5000-5999: Services And Other Operating Expenditures	ESSER III - Learning Loss	1,000
Implement use of SBAC Interim assessments, benchmark assessments, IXL pre/post test as a formative assessment and testing practice for all students.	June 2024	Teachers- Math/ELA Administration	Action meant to ensure consistent monitoring of student progress for all students specifically students with SWD in accordance with ATSI status.	None Specified	None Specified	0

Actions to be Taken		Person(s)		Proposed Exp	enditure(s)	
to Reach This Goal	Timeline	Responsible	Description	Туре	Funding Source	Amount
Provide staff with opportunities to learn more about Universal Design for Learning (UDL), technology/UDL, Least Restrictive Environment and inclusion through on site and district level meetings/training. The goal for teachers will be able to intentionally design first instruction that achieves equitable outcomes for all learners through the implementation of targeted UDL checkpoints that promote DEI and SEL.	June 2024	Administration	Support teachers and all staff in their need for professional development in UDL using the three PD days- one in August, one in November, and one in March. Throughout the year administration will conduct learning walks to identify UDL teaching practices and teachers will participate in Pineapple charts where they will observe other teachers during their prep time or will be provided release time.	5800: Professional/Consul ting Services And Operating Expenditures	ESSER III - Other Allowable Uses	1,440
Faculty clerk to assist all staff, students, and the community.	June 2024	Administration Redwood Staff	Maintain faculty clerk to assist all staff with instructional material copies, etc. for students, updating the marquee, subbing at the front desk to assist parents and students.	5000-5999: Services And Other Operating Expenditures	0TRM	13,000
Replace and purchase new titles for the English classes and school library with a specific emphasis on building our diverse core literature titles that were recently adopted.	June 2024	Teachers IMT Administration	Add more multicultural literature to our core literature library. Class sets will be available for all students (GATE, SED, SWD, and EL)	4000-4999: Books And Supplies	0TRM	2000.00

Actions to be Taken	-	Person(s)		Proposed Expe	enditure(s)	
to Reach This Goal	Timeline	Responsible	Description	Туре	Funding Source	Amount
Whooo's reading program for 6th grade Redwood students.	June 2024	Teachers	Purpose is create and foster and culture of independent readers in 6th grade including but not limited to SWD, GATE identified, SED, and EL.	4000-4999: Books And Supplies	None Specified	0
Maintain and repair existing technology to enhance content delivery and student learning. Purchase of additional insurance licenses for families that cannot afford to pay for the insurance.	June 2024	Administration Site Tech	Due to the ever increasing need for technology, these funds are allocated to support broken, missing, or as needed supplies for teacher classrooms.	4000-4999: Books And Supplies	0TRM	940.00
Schedule an analysis day of data and collaboration on current year's SPSA goals including an examination of disaggregated student achievement data for SWD, EL and SED.	June 2024	Teachers Counselors Administration	Specific analysis will be focused on SWD based on current ATSI criteria. A thorough analysis of our SWD academic achievement in ELA and Math will be the focus.	None Specified	None Specified	0
Student and teacher field trip to Thousand Oaks High School to support the vertical articulation of our CTE elective Entrepreneurs program for the ETHOS program.	June 2024	Teachers Administration	Visit the ETHOS program to promote our REAL Academy and the pathway to TOHS. Students will observe classes and teachers will vertically articulate and plan lessons.	5800: Professional/Consul ting Services And Operating Expenditures	OTRM	1000.00

Actions to be Taken	T '	Person(s)		Proposed Exp	enditure(s)	
to Reach This Goal	Timeline	Responsible	Description	Туре	Funding Source	Amount
Student and teacher field trip to Thousand Oaks High School to support the vertical articulation of the EDGE program students.	June 2024	Teachers Counselor Administration	Visit the Center of TOHS and create an aligned program at Redwood that prepares students for higher learning. Students will observe classes and teachers will vertically articulate and plan lessons.	5000-5999: Services And Other Operating Expenditures	0TRM	1600.00
Provide co-taught science and social studies class in 6th and 7th grade. Students with an identified need will be strategically placed in co-taught classes in social studies and science while other students with IEP's as identified by their case manager will be mainstreamed.	June 2024	Teachers Counselors Administration	Action meant to provide access to students with disabilities to quality first instruction with general education peers in accordance with ATSI and to also improve our school's LRE. Students will receive quality first instruction with general education peers and grade level curriculum.	None Specified	None Specified	
Co-teaching professional development and support.	June 2024	General Ed content teachers SPED learning specialists	In service opportunity for teachers who currently teach in a co-teaching classroom to collaborate, build lessons, and study student data. With the addition of two, for a total of five, co-taught classes this year teachers will need support and prep time. Teachers will plan lessons and review student work and placement.	5000-5999: Services And Other Operating Expenditures	4EEF	900.00

Actions to be Taken	Time a line a	Person(s)	Proposed Expenditure(s)				
to Reach This Goal	Timeline	Responsible	Description	Туре	Funding Source	Amount	
				5000-5999: Services And Other Operating Expenditures	ESSER III - Learning Loss	1,000	
Host ZOOM meetings in the Spring for all elementary principals and case managers from our feeder schools in an effort to facilitate a smooth transition for our SWD and the implementation of the student's IEP. This meeting will also address how Redwood is addressing our current LRE percentage for the 24-25 school year.	June 2024	SPED Department teachers Administration Counselors	The meetings will cover our instructional program, the LRE percentages, co- teaching model, and opportunities for inclusion on campus. All feeder schools will have the information to present their 5th grade families during IEP transition meetings. Cost is cover sub pay.	5000-5999: Services And Other Operating Expenditures	OTRM	800.00	
PLT time- Teachers will work in their departments and/or two times a month to plan lessons, study student achievement data, plan interventions, track progress, and collaborate on best instructional practices. Specific emphasis this year will include identifying learning targets, developing common assessments, and reviewing student data to identify students needing intervention.	June 2024	Teachers Department Chairs	CPT time is supported by 80% of teachers on campus as evidenced by their vote to build in the time into the schedule. Teachers use this time to collaborate with their colleagues, plan lessons and track student progress. A continued goal is common assessments to better monitor student achievement for all students.	None Specified	None Specified	0	

Actions to be Taken	Time a line a	Person(s)		Proposed Exp	enditure(s)	
to Reach This Goal	Timeline	Responsible	Description	Туре	Funding Source	Amount
Second Step curriculum delivered to all students during Wednesday Advisory by teachers.	June 2024	Teachers Administration Counselors	During Advisory, teachers will deliver Social Emotional learning lessons to all students. Second Step addresses the CASEL 5 broad and interrelated areas of competence and highlights examples for each: self- awareness, self- management, social awareness, relationship skills, and responsible decision- making.	None Specified	None Specified	0
Collaborate with staff in staff meetings, ADCO, department meetings and leadership regarding ways to promote more inclusion and improve our overall LRE percentage.	June 2024	All teachers Administration Counselors	Redwood currently has five co-teaching classes this year up from two last year. Our goal would to continue to find ways to support co-teaching schoolwide in our effort to promote inclusion and improve our Least Restrictive Environment percentage. CVUSD committed additional sections for each school site to offer more co-teaching.	None Specified	None Specified	0

Actions to be Taken	T '	Person(s)		Proposed Exp	enditure(s)	
to Reach This Goal	Timeline	Responsible	Description	Туре	Funding Source	Amount
Provide opportunities for collaboration amongst Dept Chairs as part of the CAPS Network to promote collective efficacy and the use of assessments as a student learning tool. Opportunities for collaboration with general education and special education teachers within the same content standards will be facilitated during CPT time.	June 2024	Administration Teachers	Provide release time for teachers to participate in the training. The District office supported this action item by paying for the conference. Site will fund the release time for teachers to attend 6 days of training.	1000-1999: Certificated Personnel Salaries	0TRM	4,600
Provide learning options for students in order to best meet their needs. These options include SHINE, Century, in person learning or LTIS.	June 2024	Administration Counselors Teachers	Learning models are communicated on a regular basis through newsletters, social media, and through SST or other means of intervention meetings.	None Specified	None Specified	0
Science curriculum planning days for new Stemscopes adoption. Every science teacher is allotted one day in the Fall and one day in the Spring for a release day to plan lessons, identify learning targets, and build common assessments in alignment with local, state, and district standards.	June 2024	Teachers Administration	Planning days for all science teachers. Each teacher gets two days total- one in the Fall and one in the Spring.	5000-5999: Services And Other Operating Expenditures	0TRM	4,000
On-going review of Quarter/Semester and Progress data disaggregated by all students, SWD, EL, low socio- economic status, Homeless, and Foster students.	June 2024	Principal Assistant Principal	On-going review of Quarter/Semester and Progress data disaggregated by all students, SWD, EL, low socio-economic status, Homeless, and Foster students. Specific emphasis will be placed on our students with SWD as identified by ATSI.	None Specified	None Specified	0

Actions to be Taken	T '	Person(s)	Proposed Expenditure(s)				
to Reach This Goal	Timeline	Responsible	Description	Туре	Funding Source	Amount	
Assistant Principal collaboration with GATE Facilitator and participation in school and district GATE activities.	June 2024	Assistant Principal	Assistant Principal collaboration with GATE Facilitator and participation in school and district GATE activities.	None Specified	None Specified	0	
Assistant Principal attending GATE DAC and collaborating with school's GATE DAC representative.	June 2024	Assistant Principal	Assistant Principal attending GATE DAC and collaborating with school's GATE DAC representative.	None Specified	None Specified	0	
Dean attending regular meetings/training with school's ELD Advisors in order to collaborate and enhance supports for ELs	June 2024	Dean	Dean attending regular meetings/training with school's ELD Advisors in order to collaborate and enhance supports for ELs	None Specified	None Specified	0	
Dean attending DELAC meetings and collaborating with school's DELAC representative to provide necessary information and raining to school's ELAC.	June 2024	Dean	Dean attending DELAC meetings and collaborating with school's DELAC representative to provide necessary information and training to school's ELAC.	None Specified	None Specified	0	
Principal meeting consistently with Special Education Leadership and Director of Special Education to ensure enhanced level of support for SWD.	June 2024	Principal	Principal meeting consistently with Special Education Leadership and Director of Special Education to ensure enhanced level of support for SWD.	None Specified	None Specified	0	
Principal attending SEDAC meetings and collaborating with school's SEDAC representative.	June 2024	Principal	Principal attending SEDAC meetings and collaborating with school's SEDAC representative.	None Specified	None Specified	0	

Actions to be Taken	_	Person(s)		Proposed Exp	enditure(s)	
to Reach This Goal	Timeline	Responsible	Description	Туре	Funding Source	Amount
Dean participating in regular meetings with district staff in support of McKinney Vento and Foster Students. Dean serving as point of contact for necessary supports to these students.	June 2024	Dean	Dean participating in regular meetings with district staff in support of McKinney Vento and Foster Students. Dean serving as point of contact for necessary supports to these students.	None Specified	None Specified	0
Guided studies classes in both 7th and 8th grade for students in lieu of or in addition to an elective based on identified need by student's academic counselor or case manager.	June 2024	Teacher Administration Counselor	Counselor and/or case manager identify students who need additional support by a teacher during their school day in a guided studies class. These students will be provided with the tools, strategies, and support from a teacher to complete work and understand requirements for each course. This action directly supports our students our students with SWD and provides academic support to help improve our ATSI status in ELA and Math for students with disabilities.	None Specified	None Specified	0

Actions to be Taken	T '	Person(s)	Proposed Expenditure(s)				
to Reach This Goal	Timeline	Responsible	Description	Туре	Funding Source	Amount	
Support our English Language learners for services such as additional hours for paraprofessionals and translation services.	June 2024	ELD teachers Paraprofessionals Bilingual facilitator Admin	Continue to support our English language learners by increasing paraprofessional support throughout the school year by offering extra support at lunch and/or after school when appropriate.	2000-2999: Classified Personnel Salaries	0TRM	1,000	
Promote online tutoring opportunities such as the Thousand Oaks Library and CVUSD tutoring through consistent communication to students and families.	June 2024	Administration Counselors	Redwood students will be provided tutoring opportunities through all avenues of communication such as social media, newsletters, and student announcements.	None Specified	None Specified	0	
Math teachers will provide intervention to small groups during advisory two days a week for a total of 50 minutes. The focus will be on extra practice and keeping up with current skills in 6th, 7th, and 8th grade. Students will be identified using IXL and current progress in the class.	June 2024	Administration Teachers Counselors	Teachers will provide small group intervention 50 minutes a week during advisory.	None Specified	None Specified	0	
Lexia will be utilized in EL 1/2 classes to help students achieve fluency at a higher rate.	June 2024	Teachers	Teacher will utilized Lexia software to help students achieve fluency.	5000-5999: Services And Other Operating Expenditures	ESSER III - Learning Loss	1895.00	

Actions to be Taken	T '	Person(s)		Proposed Exp	enditure(s)	
to Reach This Goal	Timeline	Responsible	Description	Туре	Funding Source	Amount
Math department to use Delta Math and Boom Cards to help support student achievement.	June 2024	Teachers	Delta math will be utilized as both an achievement and a learning loss recovery tool for all students in math including our students with disabilities. This action supports our SWD as identified by our ATSI status in SWD achievement in math.	5000-5999: Services And Other Operating Expenditures	ESSER III - Learning Loss	800.00
			Boom cards will be utilized as both an achievement and a learning loss recovery tool for all students in math including our students with disabilities. This action supports our SWD as identified by our ATSI status in SWD achievement in math.	5000-5999: Services And Other Operating Expenditures	ESSER III - Other Allowable Uses	300.00
Provide release time for Special Education teachers to collaborate on instructional practices, supporting students in general education with accommodations and promoting LRE. Also referenced in Goal #2.	June 2024	SPED teachers Administration	Release days (2 total) will be provided for SPED teachers to collaborate on supporting students in all settings. This action meant to support and improve academic achievement and attendance records for students with IEPS in accordance with current ATSI status.		None Specified	

Actions to be Taken	T '	Person(s)	Proposed Expenditure(s)					
to Reach This Goal	Timeline	Responsible	Description	Туре	Funding Source	Amount		
Implement IXL math software program	June 2024	Math teachers	IXL math promotes rigor by introducing conceptual understanding, building to procedural fluency, and challenging students to tackle real world applications. Math skills are measured by pre and post assessments and students are matched at the student's current level and then as student's master skills, they are promoted to the next skill. This action is meant to directly support our SWD in accordance with our current ATSI status.	5000-5999: Services And Other Operating Expenditures	Other	0		

Actions to be Taken	T	Person(s) Proposed Expenditure(s)				
to Reach This Goal	Timeline	Responsible	Description	Туре	Funding Source	Amount
Special education teachers will provide a series of professional development trainings at staff meetings to support and promote student academic achievement in English and Math.	June 2024	SPED teachers Administration	SPED teachers will provide monthly professional development training to teachers during staff meetings increasing the understanding of inclusion, utilizing instructional strategies to target improvement for all students, and providing resources and supports to help students develop the skills necessary to access all content areas with a specific emphasis in Math and English. Fund cover professional development hours for prep work.	2000-2999: Classified Personnel Salaries	ESSER III - Other Allowable Uses	500.00
Purchase a new computer for office manager.	June 2024	Site Tech	An additional teacher laptop in case of an emergency will prevent delays in instruction and providing teachers with the necessary tools to complete their jobs.	5000-5999: Services And Other Operating Expenditures	0TRM	1035.00
Science teacher NTSA memberships.	June 2024	Teachers	NTSA memberships benefit science teachers because it provides an online monthly journal subscription, lesson plan ideas, and current science updates and topics relevant to today.	5000-5999: Services And Other Operating Expenditures	0TRM	1,000

Actions to be Taken	Timeline	Person(s) Responsible	Proposed Expenditure(s)			
to Reach This Goal			Description	Туре	Funding Source	Amount

Annual Review

SPSA Year Reviewed: 2022-23

Respond to the following prompts relative to this goal. If the school is in the first year of implementing the goal, an analysis is not required and this section may be deleted.

ANALYSIS

Describe the overall implementation of the strategies/activities and the overall effectiveness of the strategies/activities to achieve the articulated goal.

22-23 Our Leadership team decided to move away entirely from Academic Tutoring before and after school and shift the majority of that funding to individualized online software and intervention programs during the school day. The goal is to move towards using the current instructional time we have and be more deliberate in delivery of instruction with individualized services. Students who were struggling academically, then struggled with more school work being added to their day. In 2022-2023, we expanded intervention through online software, advisory classes, 6th grade intervention classes, 7th and 8th grade study hall classes, diagnostics in both English and Math, and guided studies classes within the school day to address the achievement gap and the achievement levels of all students.

Briefly describe any major differences between the intended implementation and/or the budgeted expenditures to implement the strategies/activities to meet the articulated goal.

22-23 The major difference was moving the Viking Academic Tutoring Center to Advisory and during the school day with the guided studies classes, 6th grade intervention during elective wheel, 7th and 8th grade study hall periods, and advisory math intervention. In addition, the implementation of online data tracking software that is designed to identify individual student weaknesses and therefore target the specific skills that students need to work on to improve overall mastery.

Describe any changes that will be made to this goal, the annual outcomes, metrics, or strategies/activities to achieve this goal as a result of this analysis. Identify where those changes can be found in the SPSA.

22-23 The 2% overall growth in CAASPP scores for all student groups including SED, EL, SWD, and GATE will remain the same for the 22-23 school year. A closer look at D/F data for all student groups including SWD, SED, and EL will be analyzed to raise awareness. Our CAASPP numbers in math dropped in 7th and 8th grade by 5% and 12% respectively. 6th grade math percentage went up by 3% in 2021/22, but last year we had growth in all grade levels for English and stayed the same for math.

Goals, Strategies, & Proposed Expenditures

Complete a copy of the following table for each of the school's goals. Duplicate the table as needed.

Goal Subject

Learning Loss due to the impact of school closures from COVID-19.

LEA/LCAP Goal

CVUSD LCAP GOAL 1: Implement targeted actions and services that support positive student outcomes

CVUSD LCAP GOAL 2: Ensure highly qualified and effective staff are provided with targeted professional learning and have an understanding that all job responsibilities are structured to support positive student outcomes

Goal 2

Students achieving below grade level, as determined by a grade level assessment (Gates Mac Gintie/IXL) at the beginning of the school year, will be enrolled in Math and Reading intervention programs. Expected outcome is 1.5 grade level growth by June 2024.

Students identified as below grade level in 6th, 7th, and 8th reading will improve, on average 1.5 grade levels by the end of June 2024 as assessed by Literacy Pro.

Students identified as below grade level in 6th, 7th, and 8th math will improve, on average 1.5 grade levels by the end of June 2024 as assessed by IXL.

Identified Need

Student CAASPP data showed decline or no improvement in Math across all three grade levels. ELA had significant growth from 2022-2023 however, we are not yet to pre-COVID level of achievement. Additionally, suspension rates increased after COVID-19 indicating that more SEL supports and counseling were necessary to remove that barrier so students can better access academics.

Annual Measurable Outcomes

Metric/Indicator	Baseline/Actual Outcome		Expected Outcome
CAASPP Academic grades IXL Reading Assessment Scores	ELA Overall 6th grade Met or Exceeded Standard ELA Overall 7th grade Met or Exceeded Standard ELA Overall 8th grade Met or Exceeded Standard Math Overall 6th grade Met or Exceeded Standard Math Overall 7th grade Met or Exceeded Standard Math Overall 8th grade Met or Exceeded Standard Students with disabilities Met or Exceeded Standard	60% 61% 60% 51% 43% 40% 9% 4% 8% 21% 9% 0%	English- Pre-post test on Gates Mac Ginitie Reading Assessment for all grade levels. Math- Pre-Post test on IXL diagnostic. Expected outcome is a 1.5 grade level growth for all students and a more significant growth for students participating in Intervention programs.

Metric/Indicator	Baseline/Actual Outcome	Expected Outcome
	Students w/ 5 Ds or Fs 10 1% Students w/ 6 Ds or Fs 5 0.06	
	6th graders w/ at least 1 D/F (n=) 56 24% 7th graders w/ at least 1 D/F (n=) 87 38% 8th graders w/ at least 1 D/F (n=) 76 31%	
	Target Populations Students w/ Disabilities with at least 1 D/F 53% Students w/ at least 1 D/F & is EL 73% Students w/ at least 1 D/F & is RFEP 35% Students w/ at least 1 D/F & is Hispanic 52% Students w/ at least 1 D/F & is African- American or Black 40% Students w/ at least 1 D/F & is Homeless or Foster 55% Students w/ at least 1 D/F & is Socioeconomically Disadvantaged 52%	

Complete a copy of the Strategy/Activity table for each of the school's strategies/activities. Duplicate the table, including Proposed Expenditures, as needed.

Actions to be Taken	Timeline	Person(s) Responsible	Proposed Expenditure(s)			
to Reach This Goal	o Reach This Goal Timeline		Description	Туре	Funding Source	Amount

Actions to be Taken	Timeline	Person(s) Responsible	Proposed Expenditure(s)				
to Reach This Goal			Description	Туре	Funding Source	Amount	
Teachers will implement IXL in all classes for all students in SPED, GATE, ELD, and all general education classes. Students will take a diagnostic exam and their progress will be tracked throughout the year.	June 2024	Teachers Counselors Administration	Teachers are committed to using IXL in all math classes- Honors, CP, and SAI. All students will benefit from instruction geared specifically to their identified weaknesses in mathematics.	5000-5999: Services And Other Operating Expenditures	None Specified	0	
1:1 technology initiative that allows for every Redwood student to check out a Chromebook to take home with them.	June 2024	Site Tech Administration	Since all students now have access to District provided technology, online platforms that can address and assist with learning loss can be implemented schoolwide		None Specified	0	
Rising 6th, 7th, and 8th grade students with a D or F in English and/or Math will be recommended for summer school.	June 2024	Counselors Administration	Students struggling academically as evidenced by grades in English and Math were offered summer school remediation opportunities.	None Specified	None Specified	0	
Guided Studies classes for students who are struggling in academic subjects.	June 2024	Teachers Counselors Administration	Students in 7th and 8th grade will be identified by their teachers/counselors as needing the additional support with classwork and homework	None Specified	None Specified	0	

Actions to be Taken	T	Person(s)		Proposed Exp	enditure(s)	
to Reach This Goal	Timeline	Responsible	Description	Туре	Funding Source	Amount
Thursday advisory focus on executive functioning and frequent grade progress checks.	June 2024	Teachers Counselors Administration	Teachers will utilized the 25 minute advisory period on Thursday to work with students on checking Q for grades and any missing assignments. Students will also learn how to check email and respond to email in an appropriate manner using academic language. Students will clean out backpacks and set goals.	None Specified	None Specified	0
Provide focus and targeted intervention using Lexia English both during and after school hours for students in our ELD program. Referenced in Goal #1	June 2024	Teachers Administration	Provide additional services with a certificated teacher and bilingual paraprofessional to support the learning goals for our EL students using Lexia software to assist in closing the achievement gap.	None Specified	None Specified	0

Actions to be Taken	T '	Person(s)		Proposed Exp	enditure(s)	
to Reach This Goal	Timeline	Responsible	Description	Туре	Funding Source	Amount
Targeted reading intervention for 6th grade. Students will be pulled from the Career Wheel to access reading intervention by a 6th grade teacher.	June 2024	Teachers Counselors Administration	Implement targeted time during 6th grade career to focus on literacy for students who are reading below grade level. Students will be assessed during the first few weeks of school and then placed appropriately and parents will be given the option to accept or decline.	1000-1999: Certificated Personnel Salaries	ESSER III - Learning Loss	13,800
			Reading intervention texts and supplies for 6th grade reading intervention classes.	4000-4999: Books And Supplies	ESSER III - Learning Loss	1,500
Special Education teachers provided with release time in order to collaborate on instructional practices, supporting students in general education with accommodations, reviewing progress on goals, reviewing IEP's, scheduling meetings based on data, and ensuring that 6th grade transition IEP's are appropriate. Referenced in Goal #1.	June 2024	SPED teachers Administration Counselors	Release time will be provided to Special Education teachers to collaborate on instructional practices, accommodations and LRE. The release time will happen Q1, Sem 1, and Q3 to provide teachers with adequate time to review progress on goals and to review that services meet student needs. This action is meant to support SWD and their progress on goals and grade level mastery in accordance with ATSI status.	5000-5999: Services And Other Operating Expenditures	ESSER III - Other Allowable Uses	2,000

Actions to be Taken	_	Person(s)	Proposed Expenditure(s)				
to Reach This Goal	Timeline	Responsible	Description	Туре	Funding Source	Amount	
Study hall A period for 7th and 8th grade students requiring additional time and help with school work.	June 2024	Teacher Counselors	Students will be placed in a study hall Period A for a quiet place to study and complete work. Students will have the option to opt in and "graduate" out based on progress.	1000-1999: Certificated Personnel Salaries	ESSER III - Learning Loss	4500.00	
Gates MacGintie Reading Assessment Score Sheets	June 2024	Teachers Counselors Administration	Reading assessment score sheets for all grade levels. All students will be assessed on their reading level and placed in intervention based on current levels. Pre and post tests will be given.	4000-4999: Books And Supplies	ESSER III - Learning Loss	600.00	
No Red Ink Software program	June 2024	Teachers	NoRedInk simplifies the process of building strong writers and critical thinkers. Our online writing curriculum facilitates effective instruction by helping teachers engage students through modeling, scaffolding, practice, and feedback.	5000-5999: Services And Other Operating Expenditures	ESSER III - Learning Loss	3829.00	

Actions to be Taken	Timesline	Person(s)	Person(s)		Proposed Expenditure(s)		
to Reach This Goal	Timeline	Responsible	Description	Туре	Funding Source	Amount	
Target Math Intervention during Advisory	June 2024	Teachers Counselors Administration	Students identified through IXL pre-test and academic progress in math. Teachers recommend students for intervention during advisory and students are provided 50 minutes additional help in current math topics	None Specified	None Specified	0	
IXL English Language Arts Target Intervention during Advisory 7th/8th grade	June 2024	Teachers	Students identified through IXL pre-test and academic progress in English. Teachers recommend students for intervention during advisory and students are provided 50 minutes additional help in current ELA topics.	4000-4999: Books And Supplies	ESSER III - Other Allowable Uses	1,500	

Annual Review

SPSA Year Reviewed: 2022-23

Respond to the following prompts relative to this goal. If the school is in the first year of implementing the goal, an analysis is not required and this section may be deleted.

ANALYSIS

Describe the overall implementation of the strategies/activities and the overall effectiveness of the strategies/activities to achieve the articulated goal.

All teachers have committed to implementing IXL as a diagnostic in math and using this program as an individualized math remediation tool designed to meet the individual needs of all students. All teachers have committed to implementing the Gates McGintie as a diagnostic reading/comprehension assessment to determine the students who need reading intervention. Three different learning loss intervention programs were started this year including Math Intervention during advisory, Guided studies for 7th and 8th grade, 6th grade reading intervention during the elective wheel.

Briefly describe any major differences between the intended implementation and/or the budgeted expenditures to implement the strategies/activities to meet the articulated goal.

Due to ESSR monies our ability to implement intervention during the school day and pay teachers is the biggest difference. This allows for more intentional and viable intervention.

Describe any changes that will be made to this goal, the annual outcomes, metrics, or strategies/activities to achieve this goal as a result of this analysis. Identify where those changes can be found in the SPSA.

Using data from IXL diagnostic and Gates Mac Ginitie Reading Assessment to diagnostically place students in intervention programs. Changes can be found in Learning Loss Goal #2 under actions.

Goals, Strategies, & Proposed Expenditures

Complete a copy of the following table for each of the school's goals. Duplicate the table as needed.

Goal Subject

Improve community relationships by encouraging more parents to attend and participate in school events

LEA/LCAP Goal

CVUSD LCAP GOAL 3: Provide communication and targeted outreach that informs the community of programs and opportunities that support positive student outcomes

Goal 3

By June 2024, parent involvement and community outreach at school events including but not limited to GATE, PTSA, ELAC, SEDAC and ASB activities will either increase by 2% from last year and/or will not fall below X% of participation for our current enrollment, as measured by attendance and participation rates. (where X is the parent involvement rate from the previous school year that we can include).

Increase parent attendance at teen enter sporting events by 2%.

Increase parent attendance at PTSA events such as the Back to School Festival, food nights, volunteer opportunities by 2%.

Increase parent attendance at our Performing Arts events by 2%.

Increase parent attendance at whole school events, including but not limited to, Back to school night, Future Viking Night, Principal's Chat, and new student tours.

Increase parent attendance by 2% at DAC and PTSA meetings, including but not limited to, PTSA meetings, ELAC meetings, AADAC, GATE, and LGBTQ+.

Identified Need

Our SPSA team recognizes the importance of parental engagement and involvement for school culture especially as students return from an extended time at home. Goal is to increase trust and communication with our community while keeping their students engaged both social emotionally and academically.

Annual Measurable Outcomes

Metric/Indicator	Baseline/Actual Outcome	Expected Outcome
Attendance sheets at all specialized parent group meetings PTSA volunteer hours- count hours PTSA sign up genius- count the number of parents volunteering at school events Volunteers in performing arts programs- retrieve information for performing arts teachers Number of parent views of Viking Voice	22-23 Baseline Attendance at specialized parent group meetings were as follows: GATE parent meeting - 10 GATE activities - 30 students/participants ELAC parent meetings - average of 6 PTSA volunteer/sign-ups - 184 hours Volunteers in Performing Arts program - 750 hours The Viking Voice Newsletter was sent a total of 38 times. Each time it was sent through Blackboard, it was delivered to approximately 1200 people, including families, faculty and staff. Additionally, the peak number of visits was 1688 in one week.	 Increase parent attendance at teen enter sporting events by 2%. Increase parent attendance at PTSA events such as the Back to School Festival, food nights, volunteer opportunities by 2%. Increase parent attendance at our Performing Arts events by 2%. Increase parent attendance at whole school events, including but not limited to, Back to school night, Future Viking Night, Principal's Chat, and new student tours. Increase parent attendance by 2% at DAC and PTSA meetings, including but not limited to, PTSA meetings, ELAC meetings, AADAC, GATE, and LGBTQ+.

Complete a copy of the Strategy/Activity table for each of the school's strategies/activities. Duplicate the table, including Proposed Expenditures, as needed.

Actions to be Taken	Time line Person(s)			Proposed Exp	enditure(s)	
to Reach This Goal	Timeline	Responsible	Description	Туре	Funding Source	Amount
		1	1			

Actions to be Taken	_	Person(s)		Proposed Exp	enditure(s)	
to Reach This Goal	Timeline	Responsible	Description	Туре	Funding Source	Amount
Communication to students, parents, and community is in a variety of ways to ensure widespread outreach. The Viking Voice will be sent weekly to all parents sharing the activities on campus and in the community.	June 2024	Administration Teachers Librarian	The Viking Voice is our main weekly tool for communication to parents and students. The Viking Voice is updated weekly and sent out via blackboard.	2000-2999: Classified Personnel Salaries	0TRM	1500
Communication to students, parents, and community is in a variety of ways to ensure widespread outreach. The Redwood website requires weekly maintenance and is one of our primary tools for communication.	June 2024	Administration Teachers Counselors	The Redwood Website is another main tool we use to communicate with parents and students on a daily basis.	2000-2999: Classified Personnel Salaries	0TRM	1500
Continue to put emphasis on our parent SEDAC committee. Encourage our families to engage in outreach opportunities and communications from our SEDAC representative.	June 2024	Principal	Multiple attempts will be made to encourage our families to opt in to SEDAC. The Principal will meet with SEDAC representative monthly.	None Specified	None Specified	0
Maintain and enhance attendance at ELAC, GATE, SSC, SEDAC, and AADAC meetings and activities. School administrators will send out targeted emails and phone calls inviting students and parents to attend.	June 2024	Administration Counselors Teachers	Utilize the Redwood website and Twitter accounts to share information about upcoming activities and special events	None Specified	None Specified	0
			Utilize the Blackboard/ParentLin k communication system and the digital marquee as additional means of communication	None Specified	None Specified	0

Actions to be Taken	T '	Person(s)		Proposed Exp	enditure(s)	
to Reach This Goal	Timeline	Responsible	Description	Туре	Funding Source	Amount
			Send ELAC meeting invitations to students through all ELD classes, Blackboard and Q connect	None Specified	None Specified	0
			Parent volunteers at monthly GATE activities	None Specified	None Specified	0
Maintain and enhance community and parent involvement in PTSA and PTSA events most importantly increasing parent volunteers at the many school sponsored events on campus.	June 2024	Administration	Monitor volunteer hours at Orientation, Back to School festival, Red Ribbon week, Abilities Awareness week, and other PTSA sponsored events.	None Specified	None Specified	0
Progress on grades will be sent every marking period through Q. Encouraging parents to logon to Q and monitor student progress.	June 2024	Teachers, Admin, Counselors	Progress on grades will be sent every marking period through Q. Encouraging parents to logon to Q and monitor student progress will continue to be a priority.	None Specified	None Specified	0
			Encourage and support parents and students in the use of the Q Information System to access student progress and performance	None Specified	None Specified	0

Actions to be Taken	Time a line a	Timeline Person(s)	Proposed Expenditure(s)					
to Reach This Goal	Timeline	Responsible	Description	Туре	Funding Source	Amount		
			Additional notifications through Blackboard will be sent to parents of students earning D/F grades	None Specified	None Specified	0		
Invite parents to attend Principal's coffee once a quarter where an engaging topic on social media awareness, building confidence in children, study skills and much more.	June 2024	Principal	Engage with parents on a quarterly basis to build community and connection.	None Specified	None Specified	0		
Continue to put emphasis on our parent AADAC committee. Encourage our families to engage in outreach opportunities and communications from our AADAC parent representative.	June 2024	Principal	Multiple attempts will be made to encourage our families to opt in to AADAC. The Principal will meet with AADAC representative monthly.					
Continue to put emphasis on our parent LGBTQ+ committee. Encourage our families to engage in outreach opportunities and communications from our LGBTQ+ parent representative.	June 2024	Principal	Multiple attempts will be made to encourage our families to opt in to LGBTQ+. The Principal will meet with LGBTQ+ representative monthly.					

Actions to be Taken		Person(s)		Proposed Exp	enditure(s)	
to Reach This Goal	Timeline	Responsible	Description	Туре	Funding Source	Amount
Continue to put emphasis on our parent GATE committee. Encourage our families to engage in outreach opportunities and communications from our GATE parent representative.	June 2024	Assistant Principal	Continue to put emphasis on our parent GATE committee. Encourage our families to engage in outreach opportunities and communications from our GATE parent representative. The Assistant Principal will meet with GATE representative monthly.			
Continue to put emphasis on our parent DELAC committee. Encourage our families to engage in outreach opportunities and communications from our DELAC parent representative.	June 2024	Dean	Continue to put emphasis on our parent DELAC committee. Encourage our families to engage in outreach opportunities and communications from our DELAC parent representative. The Dean will meet with the DELAC representative monthly.			
Principal will send a smore newsletter twice a month to all community and school stakeholders sharing upcoming events and happenings on campus.	June 2024	Principal	Twice a month school newsletter informing parents of upcoming events and happenings on campus.	None Specified	None Specified	0

Actions to be Taken	T '	Person(s)	Proposed E		Proposed Expenditure(s)	
to Reach This Goal	Timeline	Responsible	Description	Туре	Funding Source	Amount
Encourage teachers to send monthly updates to families on what students are learning in their classes. Several teachers on the Redwood campus use this practice and it creates an active and engaged parent community who better understands what is happening in their child's classroom.	June 2024	Teachers	Build community and capacity with our parents by inviting them into the classrooms with monthly communications from teachers.	None Specified	None Specified	0
Counselors will call and meet with parents as needed for SEL and /or academic concerns. Parent meetings will be the preferred method of communication with parents in an effort to build community.	June 2024	Counselors Administration	Build community and partnership with Redwood parent community through meetings and phone calls, with email being used on a limited basis.	None Specified	None Specified	0

Annual Review

SPSA Year Reviewed: 2022-23

Respond to the following prompts relative to this goal. If the school is in the first year of implementing the goal, an analysis is not required and this section may be deleted.

ANALYSIS

Describe the overall implementation of the strategies/activities and the overall effectiveness of the strategies/activities to achieve the articulated goal.

23-24 Due to school closures and social distancing policies in 2020-2021, parent involvement and participation was limited causing a decrease in the number of volunteer hours completed in PTSA events. Zoom meetings allowed for participation in the various parent group meetings. We did see a small increase in volunteer hours and participation in school events and meetings, once the restrictions were lifted. Last year, we did see more parent involvement in PTA events and sporting events. Tracking attendance and participation is challenging.

Briefly describe any major differences between the intended implementation and/or the budgeted expenditures to implement the strategies/activities to meet the articulated goal.

23-24 There are no differences in budgeted expenditures to meet this goal. Using the same means as last year, the Viking Voice and School website will continue to be used for communication and outreach. This year being the 3rd year of dance team and a spring musical, we expect more parent involvement.

Describe any changes that will be made to this goal, the annual outcomes, metrics, or strategies/activities to achieve this goal as a result of this analysis. Identify where those changes can be found in the SPSA.

23-24 The goal will not change. We will continue to work on improving community relationships by encouraging more parents to attend and participate in school events through the use of Viking Voice, weekly Principal updates, community email blasts and messages and phone calls to targeted groups for meetings.

Goals, Strategies, & Proposed Expenditures

Complete a copy of the following table for each of the school's goals. Duplicate the table as needed.

Goal Subject

Improve student connections and behavior at school by providing opportunities for students to connect through extra curricular activities

LEA/LCAP Goal

CVUSD LCAP GOAL 4: Enhance the social, emotional, and physical well-being for all students through targeted actions that support positive student outcomes

Goal 4

By June 2024, student engagement at school events including but not limited to ASB events, teen center sports, club meetings, school attendance, and LCAP survey results will either increase by 5% from last year and/or will not fall below X% of participation for our current enrollment, as measured by attendance and survey results. (where X is the student involvement rate from the previous school year that we can include).

Increase student participation in ASB activities- LTA's, dances, after school events (luau's, BTS dance), dress up days, March Madness, clubs, etc., by 2%.

Increase student participation in teen center sports, dance team, and intramural sports by 2%.

Decrease the number of students on the chronic absence list by 2%.

Increase enrollment in our performing arts classes by 2% overall.

Increase the positive response on LCAP by 2% on school culture.

Decrease total number of suspensions by 2%.

Identified Need

Evidence and data show that students who have positive connections at school through activities, clubs, electives, athletics, leadership, and performing arts, also demonstrate higher achievement levels and better attendance.

Annual Measurable Outcomes

Metric/Indicator	Baseline/Actual Outcome	Expected Outcome
Engagement in weekly activities through announcements or Viking Voice Quarterly behavior reports and Suspension rate Quarterly attendance reports detailing reasons for absence Chronic Absenteeism rate LCAP Spring Survey result Performing Arts enrollment numbers	 During the 2022-2023 school year, students and parents engaged over 20,000 times on the SMORE newsletter sent by the Principal. This was the 2nd year we tracked that data. During the 2021-2022 school year, we had a significant increase in student suspensions, but not overall discipline entries due to our reduction in detentions. Our model of moving to more positive interventions for minor infractions was significant in reducing negative punishments for students. 2021-2022, 58 student suspensions occurred almost tripling our suspension rates. The suspension rate went from 2.6% to 7.7%. Of the 58 suspensions, 26 of the suspensions were English Language Learners equaling 45% of the suspension. During the 2021-2022 school year, the quarterly attendance reports detailing reasons for absence indicated a total of 34,664 excused absences. A significant increase from the year before, however we attribute that to COVID required isolation days. We did not meet our attendance goal, however we were impeded by COVID protocols. 	In 2022-2023, Redwood's focus on students engagement is shifting to an even more whole-child approach. Redwood's Advisory classes will support all student groups both social emotionally and academically weekly. Multiple co- taught classes on campus will provide students with IEPs least restrictive environments to work in. Teen Center Sports will be an option for engagement again for students. Intramurals will be an option for students at lunch. Redwood's many lunch time clubs will be offered this year again and as always they will be based on student interest. Music Mondays and Lunch Time Activities will be offered by Redwood's ASB on Fridays. Redwood will offer students students assemblies and rallies, both virtual and in person, on a range of topics to support their development. Students will enjoy socials and dances outside and inside if permitted. The Viking Voice, school social media accounts and morning announcements will all support the District's Board Governance Calendar. Redwood's Leadership Team and Administration has agreed to move away from a punitive model of behavior

Baseline/Actual Outcome

In 2021-2022, our enrollment in the performing arts dropped to 26%. We are hopeful the percentages will increase as students are becoming more engaged after COVID.

Redwood student survey data shows the following of approximately 371 students reporting on the LCAP:

83% of students reported that they think their teachers care about them
89% of students reported that they think their counselor cares about them
87% of students report that their counselor is available to meet with them
56% of students report feeling the amount of homework they receive is appropriate.
43% of students report enough time to handle their schoolwork along with all their extracurricular activities
47 students reported that they missed

school because they didn't finish HW the night before.

74% of students said the classroom rules and ways of doing things are fair
94% of students said they know what they should be doing and learning.
71% of students reported that they know an adult to go to on campus for help
120 students reported they have experienced bullying.
16 students reported that they don't believe their teachers think they can do well in school.

Expected Outcome

management in the 2021-2022 school year and will continue this practice in 2022-2023. Students who are choosing behaviors counterproductive to the learning environment will be counseled first by their teachers and provided with a behavior reflection sheet to take home and have signed by parents. Calls home will be made by the teachers should the behaviors continue. Should the call home not result in change, teachers will then write a referral to the office for an administrator to meet with the student. Our goal is for there to be less than 5% of Redwood's students referred to the office this year because of the relationships build in the classrooms between teachers, students and parents first. Redwood will have wellness counselors on site this year in addition to our two counselors for supporting students who may need targeted behavioral intervention.

Attendance will continue to be monitored through Q as is required by law. Calls home will be made when appropriate and letters home will be mailed home when appropriate. Rewards for improved attendance will be offered. SART meetings will be held. Outreach to McKinney-Vento families will be regular.

2nd year choir teacher will be running two clubs to boost excitement in Performing Arts Program with the goal of increasing enrollment by 3% in addition to running a musical theatre program.

Metric/Indicator	Baseline/Actual Outcome	Expected Outcome
	300 students reported that they like being at this school.	

Complete a copy of the Strategy/Activity table for each of the school's strategies/activities. Duplicate the table, including Proposed Expenditures, as needed.

Actions to be Taken	Timesline	Person(s)	Proposed Expenditure(s)			
to Reach This Goal	Timeline	Responsible	Description	Туре	Funding Source	Amount
Viking Camp	June 2024	ASB Advisor Administration Counselor	Transition to middle school program designed to welcome incoming 6th grade students to Redwood. Students receive a swag bag, tour of the school and other spirit materials.	5000-5999: Services And Other Operating Expenditures	ESSER III - Other Allowable Uses	3,000
Provide daily announcements over the loudspeaker. Provide opportunities for increased student engagement and further connections to the Redwood community through clubs.	June 2024	Advisory teachers student announcements Administration	Announcements are collected from multiple stakeholders including students, teachers, PTSA, and community members everyday. These announcements included academic, behavioral, and engagement reminders. Clubs include Pride Club, BSU, Bingo Club, Chorus, Theatre, Chess club and many more. Sign-ups are offered any time through student invite.	None Specified	None Specified	0

Actions to be Taken	Timesline	Person(s)		Proposed Exp	enditure(s)	
to Reach This Goal	Timeline	Responsible	Description	Туре	Funding Source	Amount
Identify and support at risk students such as SWD, EL, SED, and low performing students early and provide necessary supports such as on campus counseling, tutoring, and involvement in clubs or sports, and SART meetings as needed.	June 2024	Administration Teachers Counselors	Action meant to improve student attendance for all with a specific emphasis on our students with disabilities in accordance with ATSI. Adults will check in with the student on a frequent basis providing intensive support both academically and social/emotionally while encouraging them to be involved in student activities.	None Specified	None Specified	0
Participate and encourage student involvement in Teen Center sports and activities hosted by the teen center program.	June 2024	Administration Teachers Parent volunteers	Action meant to encourage all students, specifically targeting SWD in accordance with ATSI. There is evidence to show that student connectedness to school through activities can improve attendance rates. Students participate in soccer, basketball, and volleyball. Teen center hosts events such as tech day and bullying workshops. These programs provide opportunities for our students to be involved in ways that support Redwood too and hopefully improve attendance rates.	5000-5999: Services And Other Operating Expenditures	ESSER III - Other Allowable Uses	4,000

Actions to be Taken		Person(s)		Proposed Ex	penditure(s)	
to Reach This Goal	Timeline	Responsible	Description	Туре	Funding Source	Amount
Continue to encourage students to participate in ASB activities by the use of announcements, Viking Voice, and in person counseling meetings. A focus will be placed on encouraging students in diverse groups to be involved in leadership opportunities through participation in ASB, WEB, etc. This will be done through registration, class visits, and individual conversations/invitations with students.	June 2024	ASB Advisor Administration Counselor Teachers	COTYs: Jersey Day, Costume Day, Crazy Hair Day, Ugly Sweater/Pajama Day, Fandom Day, Perkiest Pink Person Day, Flashback Friday, Superhero Day, Disney Day, Tacky Tourist Day LTAs: Plunger Races, Wrapping Challenge, Lemon Pucker Face Challenge, Snowball Throw, Lip Sync Battle, Hungry Hippos, Musical Chairs, Superhero Challenge, Meme Guessing, Guess that Disney Thing, Donut Disaster Publicity Classroom Representative Meetings Fall Festival Club Rush/Club Participation Abilities Awareness Week National Disabilities Week Sth Grade Visit Day/Future Viking Night Pennies for Patients/Speeches/Co Ilection of boxes Random Act of Kindness a thon Macy's Make a Wish Lip Sync Competition Pink Shirt Week	None Specified	None Specified	0

Actions to be Taken	Time a line a	Person(s)		Proposed Ex	penditure(s)	
to Reach This Goal	Timeline	Responsible	Description	Туре	Funding Source	Amount
			Earth Week SWAPA Teacher Appreciation Promotion Unified Sports Event Pep Rallies			
Continue to support students through Community Circles, Restorative Justice Circles and positive reinforcements as opposed to punitive measures such as detentions and suspensions.	June 2024	Teachers Administration Counselors	Continue to reward good behavior through the following measures as a means to reduce discipline: SWAPA tickets Renaissance Rewards Stellar Student Awards Monthly Attendance rewards Awards Night In class awards	None Specified	None Specified	0
Continue to support the Performing Arts programs by encouraging students to join the elective and clubs and publicizing through Future Viking Night, 5th grade visit day in the Spring, Back to School Night, and any other opportunity to promote these programs.	June 2024	Teachers Administration Counselors	Support the Performing Arts programs by encouraging students to join the elective and clubs and publicizing through Future Viking Night, 5th grade visit day, Back to School Night, and any other opportunity to promote these programs.	None Specified	None Specified	0

Actions to be Taken	T '	Person(s)		Proposed Exp	enditure(s)	
to Reach This Goal	Timeline	Responsible	Description	Туре	Funding Source	Amount
Redwood Middle School will utilized wellness counselors and mental health technician to support the well being and social emotional health of our students.	June 2024	Counselors Mental Health Technician Wellness counselors	Wellness services establish an additional layer of social emotional support to students. Through tier two individual and group counseling services students will learn how to manage their emotions, resolve peer related conflicts and access positive coping strategies to improve school climate and student learning. District funded mental health clinicians and wellness counselors are being provided to each comprehensive middle and high school. The wellness counselors will meet with students in small groups and provide low level counseling for students in need.	None Specified	None Specified	0
Provide enrichment supports for all students by encouraging GATE activities monthly and special activities such as Odyssey of the Mind, the MAA competition, and the GATE trip to the Teen Center in the spring.	June 2024	Teachers Administration	Support GATE activities after school and costs associated with enrichment opportunities including field trips to the teen center.	5000-5999: Services And Other Operating Expenditures	0TRM	500
Continue to promote inclusion and abilities awareness through National Inclusion Week activities and Abilities Awareness Week.	June 2024	Teachers Counselors Administration	Guest speaker, schoolwide abilities awareness opportunities, National Inclusion week classroom activities	5000-5999: Services And Other Operating Expenditures	ASB	1,500

Actions to be Taken		Person(s)		Proposed Exp	enditure(s)	
to Reach This Goal	Timeline	Responsible	Description	Туре	Funding Source	Amount
Continue to promote Diversity and Equity awareness through awareness weeks and club offerings.	June 2024	Teachers Counselors Administration	Continue supporting Pride club and BSU. Look into other club offerings that encourage students from diverse backgrounds to come together and celebrate their differences and similarities.	None Specified	None Specified	0
Counselors providing Tier 2 Interventions with students including but not limited to student groups for social emotional wellness and intensive counseling sessions with our most vulnerable students as identified through SART, SST, or other intervention meetings.	June 2024	Counselors	Counselors seeking to increase their tier 2 interventions with our most vulnerable students who are struggling with academics, socially, friendships, etc. Action meant to target our SWD in accordance with ATSI to ensure that and SEL needs are being addressed in the event they are affecting the student either academically or from going to school and/or both.	None Specified	None Specified	0

Actions to be Taken	_	Person(s)		Proposed Expe	enditure(s)	
to Reach This Goal	Timeline	Responsible	Description	Туре	Funding Source	Amount
Provide incentive programs to reward students for positive behavior, academic improvement, and attendance.	June 2024	Teachers Administrators Counselors	The implementation of reward programs such as Stellar Student, Renaissance Awards, Awards Night, Honor Roll, Principal's Honor Roll, and SWAPA increase student connectedness to school. A specific emphasis will be placed on attendance this year in accordance with ATSI and declining overall attendance rates at Redwood and districtwide.		ASB	2,000
Provide enrichment opportunities for all students including field trips, extension activities, and outside competitions.	June 2024	Teachers Administration	Getty Field Trip for 6th Grade EDGE Field Trip REAL Academy Field Trip GATE MAA/Odyssey of the Mind	5000-5999: Services And Other Operating Expenditures	ESSER III - Other Allowable Uses	2000.00
Provide campus safety assistants additional hours and safety equipment to help enforce school rules and procedures while keeping school safe. In addition, pay campus staff campus supervisory pay to supervise after school events, orientation, teen center sports, and any other Redwood activity that requires staff supervision.	June 2024	Teachers Administration	School safety and teacher presence at school activities promotes community and student connectedness.	2000-2999: Classified Personnel Salaries	ESSER III - Other Allowable Uses	3,500

Actions to be Taken		Person(s)		Proposed Exp	enditure(s)	
to Reach This Goal	Timeline	Responsible	Description	Туре	Funding Source	Amount
Second Step social emotional curriculum taught by teachers 25 minutes a week through advisory class.	June 2024	Administration Teachers Counselors	Teachers will implement social emotional learning lessons during advisory period once a week for 25 minutes. The program is designed to help students build healthy coping skills, manage their emotions, make good decisions, set goals, recognize bullying and effectively resolving conflict.	None Specified	None Specified	0
Participate in the Positive Behavior Supports Model School classes through Ventura County	June 2024	Teachers Counselors Administration	Encourage teachers to continue using PBIS strategies when working with students and their behavior. Teachers, counselors and admin will be encouraged to attend workshops at the VCOE. Funds will cover the sub cost.	5000-5999: Services And Other Operating Expenditures	ESSER III - Other Allowable Uses	1500.00
Continue to encourage the use of Lanschool software on teacher and student devices.	June 2024	Site Tech Teachers Administration	Lanschool software allows teachers to monitor all student devices during a class to keep students on task, communicate with students, and showcase student work.	None Specified	None Specified	0

Actions to be Taken	T '	Person(s)		Proposed Exp	enditure(s)	
to Reach This Goal	Timeline	Responsible	Description	Туре	Funding Source	Amount
Publicize and encourage a school wide campaign during Inclusive Schools Week.	June 2024	Administration Teachers Counselors All staff	Activities will include morning announcements, social media posts, dress up days, classroom lessons, and LTA's all focused on building an inclusive school culture.	5000-5999: Services And Other Operating Expenditures	ASB	500
Social emotional and academic check ins	June 2024	Administration Counselors Wellness counselors	The counseling department will deploy quarterly survey that collects information on student well being. Students will be identified and provided services. The survey will be utilized during Advisory class.	None Specified	None Specified	0
Purchase additional equipment for student use at lunch and other unstructured times during the school day.	June 2024	ASB Advisor Students Administration	Additional play equipment on campus will help with student connectedness and enjoyment on campus. Research shows that when students attend school, academic scores improve as well. This action is meant to address attendance in accordance with ATSI status. Therefore, a specific emphasis will placed on SWD feedback on lunchtime equipment and games that they would enjoy.	4000-4999: Books And Supplies	ESSER III - Other Allowable Uses	3,000

Actions to be Taken	Time a line a	Person(s)		Proposed Exp	enditure(s)	
to Reach This Goal	Timeline	Responsible	Description	Туре	Funding Source	Amount
PE equipment- Rackets, Badmitton, nets, balls, etc,	June 2024	Teachers	Additional PE equipment on campus will help with student connectedness and enjoyment on campus. Research shows that when students attend school, academic scores improve as well. This action is meant to address attendance in accordance with ATSI status. Therefore, a specific emphasis will placed on SWD feedback on PE equipment and games that they would enjoy.	4000-4999: Books And Supplies	ESSER III - Other Allowable Uses	5,124.00
Creation of new Jazz class requires purchase of music for all students.	June 2024	Teachers	New music books for our new band class	4000-4999: Books And Supplies	ESSER III - Learning Loss	500.00

Annual Review

SPSA Year Reviewed: 2022-23

Respond to the following prompts relative to this goal. If the school is in the first year of implementing the goal, an analysis is not required and this section may be deleted.

ANALYSIS

Describe the overall implementation of the strategies/activities and the overall effectiveness of the strategies/activities to achieve the articulated goal.

22-23 Redwood teachers and staff worked diligently to be mindful of punitive measures and find other means of correction before suspension. Redwood teachers focused on positive rewards during the school day and only issuing consequences for egregious

acts. Discipline overall numbers were greatly minimized due to this, however we did see a drastic increase in suspensions upon return from COVID in 21-22. In 22-23, the behavior was vastly improved for egregious acts, although we continue to work with students through our wellness centers on socially appropriate behaviors.

Briefly describe any major differences between the intended implementation and/or the budgeted expenditures to implement the strategies/activities to meet the articulated goal.

Describe any changes that will be made to this goal, the annual outcomes, metrics, or strategies/activities to achieve this goal as a result of this analysis. Identify where those changes can be found in the SPSA.

In 2023-2024, our goals continue to try and bring us back to pre-pandemic levels in attendance, academics, and behavior. Detentions have been replaced with other means of correction such as behavior reflections, parent communication, wellness counseling, and tier 1 SEL lessons provided by teachers.

Budget Summary

Complete the table below. Schools may include additional information. Adjust the table as needed. The Budget Summary is required for schools funded through the ConApp, and/or that receive funds from the LEA for Comprehensive Support and Improvement (CSI).

Budget Summary

Description	Amount
Total Funds Provided to the School Through the Consolidated Application	\$
Total Federal Funds Provided to the School from the LEA for CSI	\$
Total Funds Budgeted for Strategies to Meet the Goals in the SPSA	\$97,828.00

Other Federal, State, and Local Funds

List the additional Federal programs that the school is including in the schoolwide program. Adjust the table as needed. If the school is not operating a Title I schoolwide program this section is not applicable and may be deleted.

Federal Programs	Allocation (\$)

Subtotal of additional federal funds included for this school: \$

List the State and local programs that the school is including in the schoolwide program. Duplicate the table as needed.

State or Local Programs	Allocation (\$)
0TRM	\$35,640.00
4EEF	\$900.00
ASB	\$4,000.00
Donations	\$0.00
ESSER III - Learning Loss	\$29,424.00
ESSER III - Other Allowable Uses	\$27,864.00
None Specified	\$0.00
Other	\$0.00

Subtotal of state or local funds included for this school: \$97,828.00

Total of federal, state, and/or local funds for this school: \$97,828.00

Budgeted Funds and Expenditures in this Plan

The tables below are provided to help the school track expenditures as they relate to funds budgeted to the school.

Funds Budgeted to the School by Funding Source

Funding Source	Amount	Balance
	0	0.00
	0	0.00
0860	9,040	9,040.00
0TRM	42,065	6,425.00
4EEF	1,000.00	100.00

Expenditures by Funding Source

Funding Source	Amount
0TRM	35,640.00
4EEF	900.00
ASB	4,000.00
Donations	0.00
ESSER III - Learning Loss	29,424.00
ESSER III - Other Allowable Uses	27,864.00
None Specified	0.00
Other	0.00

Expenditures by Budget Reference

Budget Reference	Amount
1000-1999: Certificated Personnel Salaries	22,900.00
2000-2999: Classified Personnel Salaries	8,000.00
4000-4999: Books And Supplies	15,164.00
5000-5999: Services And Other Operating Expenditures	49,324.00
5800: Professional/Consulting Services And Operating Expenditures	2,440.00
None Specified	0.00

Expenditures by Budget Reference and Funding Source

Budget Reference
1000-1999: Certificated Personnel Salaries
2000-2999: Classified Personnel Salaries
4000-4999: Books And Supplies
5000-5999: Services And Other Operating Expenditures
5800: Professional/Consulting Services And Operating Expenditures
5000-5999: Services And Other Operating Expenditures
5000-5999: Services And Other Operating Expenditures
4000-4999: Books And Supplies
1000-1999: Certificated Personnel Salaries
4000-4999: Books And Supplies
5000-5999: Services And Other Operating Expenditures
2000-2999: Classified Personnel Salaries
4000-4999: Books And Supplies
5000-5999: Services And Other Operating Expenditures
5800: Professional/Consulting Services And Operating Expenditures
4000-4999: Books And Supplies
5000-5999: Services And Other Operating Expenditures
None Specified
5000-5999: Services And Other Operating Expenditures

Expenditures by Goal

Funding Source	Amount
0TRM	4,600.00
OTRM	4,000.00
0TRM	2,940.00
0TRM	23,100.00
0TRM	1,000.00
4EEF	900.00
ASB	4,000.00
Donations	0.00
ESSER III - Learning Loss	18,300.00
ESSER III - Learning Loss	2,600.00
ESSER III - Learning Loss	8,524.00
ESSER III - Other Allowable Uses	4,000.00
ESSER III - Other Allowable Uses	9,624.00
ESSER III - Other Allowable Uses	12,800.00
ESSER III - Other Allowable Uses	1,440.00
None Specified	0.00
None Specified	0.00
None Specified	0.00
Other	0.00

Goal Number	Total Expenditures
Goal 1	39,975.00

School Plan for Student Achievement (SPSA)

Goal 2	27,729.00
Goal 3	3,000.00
Goal 4	27,124.00

School Site Council Membership and Assurances

California Education Code describes the required composition of the School Site Council (SSC). The SSC shall be composed of the principal and representatives of: teachers selected by teachers at the school; other school personnel selected by other school personnel at the school; parents of pupils attending the school selected by such parents; and, in secondary schools, pupils selected by pupils attending the school.

The (SSC) recommends this school plan and proposed expenditures to the district governing board for approval and assures the board of the following:

The SSC is correctly constituted and was formed in accordance with district governing board policy and state law.

The SSC reviewed its responsibilities under state law and district governing board policies, including those board policies relating to material changes in the School Plan for Student Achievement (SPSA) requiring board approval.

The current make-up of the SSC is as follows:

- 1 School Principal
- 5 Classroom Teachers
- 3 Other School Staff
- 9 Parent or Community Members
- 2 Secondary Students

Name of Members

Role

Nicole Judd	Principal
Kristi Keener	Other School Staff
Meghann OWeger	Other School Staff
Dawn Ott (Chairperson)	Parent or Community Member
Rachel Brusseau SEDAC Rep	Parent or Community Member
Carrie Halvorsen DAC Rep	Parent or Community Member
Rachel Brusseau (GATE DAC Parent Rep)	Parent or Community Member
Lucy Lombardi (Secretary)	Parent or Community Member
Tracy Sims	Other School Staff
Linda Figueroa Bertetti (DELAC Rep)	Parent or Community Member
Denise Lucarelli Member at large	Parent or Community Member
Dylan McKenna	Classroom Teacher
Zachary Snow	Classroom Teacher
Nancy Joly Cause	Classroom Teacher
Laura Detweiler	Classroom Teacher

Heather Dingbaum	Classroom Teacher
David Carranza (Boys and Girls Club)	Parent or Community Member
Megan Goebel LGBTQ+ Representative	Parent or Community Member
Roya Klaidman Vice Chairperson	Parent or Community Member

At elementary schools, the school site council must be constituted to ensure parity between (a) the principal, classroom teachers, and other school personnel, and (b) parents of students attending the school or other community members. Classroom teachers must comprise a majority of persons represented under section (a). At secondary schools there must be, in addition, equal numbers of parents or other community members selected by parents, and students. Members must be selected by their peer group.

Advisory Council Recommendations

While some CVUSD advisory council representatives may not be voting members of SSC, individuals from advisory councils provide an important voice to reflect the diverse needs of all students in CVUSD and at the school site. The SSC sought and considered all recommendations from the following representatives before adopting this plan::

Signature **Committee or Advisory Group Name** District Advisory Committee Representative English Learner Advisory Committee Representative Gifted and Talented Education Program Advisory Committee Representative School Site Representative Special Education Advisory Committee Representative African American District Advisory Council Representative Lesbian, Gay, Bisexual, Transgender and Queer or Questioning (LGBTQ+) Advisory Council Representative

The SSC reviewed the content requirements for school plans of programs included in this SPSA and believes all such content requirements have been met, including those found in district governing board policies and in the local educational agency plan.

This SPSA is based on a thorough analysis of student academic performance. The actions proposed herein form a sound, comprehensive, coordinated plan to reach stated school goals to improve student academic performance.

This SPSA was adopted by the SSC at a public meeting on August 29, 2023.

Attested:

Principal, Nicole Judd on August 29, 2023

SSC Chairperson, Dawn Ott on August 29, 2023

Instructions

The School Plan for Student Achievement (SPSA) is a strategic plan that maximizes the resources available to the school while minimizing duplication of effort with the ultimate goal of increasing student achievement. SPSA development should be aligned with and inform the Local Control and Accountability Plan process.

The SPSA consolidates all school-level planning efforts into one plan for programs funded through the consolidated application (ConApp), and for federal school improvement programs, including schoolwide programs, Comprehensive Support and Improvement (CSI), Targeted Support and Improvement (TSI), and Additional Targeted Support and Improvement (ATSI), pursuant to California Education Code (EC) Section 64001 and the Elementary and Secondary Education Act as amended by the Every Student Succeeds Act (ESSA). This template is designed to meet schoolwide program planning requirements. It also notes how to meet CSI, TSI, or ATSI requirements, as applicable.

California's ESSA State Plan supports the state's approach to improving student group performance through the utilization of federal resources. Schools use the SPSA to document their approach to maximizing the impact of federal investments in support of underserved students. The implementation of ESSA in California presents an opportunity for schools to innovate with their federally-funded programs and align them with the priority goals of the school and the LEA that are being realized under the state's Local Control Funding Formula (LCFF).

The LCFF provides schools and LEAs flexibility to design programs and provide services that meet the needs of students in order to achieve readiness for college, career, and lifelong learning. The SPSA planning process supports continuous cycles of action, reflection, and improvement. Consistent with EC 65001, the Schoolsite Council (SSC) is required to develop and annually review the SPSA, establish an annual budget, and make modifications to the plan that reflect changing needs and priorities, as applicable.

For questions related to specific sections of the template, please see instructions below:

Instructions: Linked Table of Contents

The SPSA template meets the requirements of schoolwide planning (SWP). Each section also contains a notation of how to meet CSI, TSI, or ATSI requirements.

Educational Partner Involvement

Goals, Strategies, & Proposed Expenditures

Planned Strategies/Activities

Annual Review and Update

Budget Summary

Appendix A: Plan Requirements for Title I Schoolwide Programs

Appendix B: Plan Requirements for Schools to Meet Federal School Improvement Planning Requirements

Appendix C: Select State and Federal Programs

For additional questions or technical assistance related to LEA and school planning, please contact the Local Agency Systems Support Office, at <u>LCFF@cde.ca.gov</u>.

For programmatic or policy questions regarding Title I schoolwide planning, please contact the local educational agency, or the CDE's Title I Policy and Program Guidance Office at <u>TITLEI@cde.ca.gov</u>.

For questions or technical assistance related to meeting federal school improvement planning requirements (for CSI, TSI, and ATSI), please contact the CDE's School Improvement and Support Office at <u>SISO@cde.ca.gov</u>.

Purpose and Description

Schools identified for Comprehensive Support and Improvement (CSI), Targeted Support and Improvement (TSI), or Additional Targeted Support and Improvement (ATSI) must respond to the following prompts. A school that has not been identified for CSI, TSI, or ATSI may delete the Purpose and Description prompts.

Purpose

Briefly describe the purpose of this plan by selecting from Schoolwide Program, Comprehensive Support and Improvement, Targeted Support and Improvement, or Additional Targeted Support and Improvement)

Description

Briefly describe the school's plan for effectively meeting ESSA requirements in alignment with the Local Control and Accountability Plan and other federal, state, and local programs.

Educational Partner Involvement

Meaningful involvement of parents, students, and other stakeholders is critical to the development of the SPSA and the budget process. Schools must share the SPSA with school site-level advisory groups, as applicable (e.g., English Learner Advisory committee, student advisory groups, tribes and tribal organizations present in the community, as appropriate, etc.) and seek input from these advisory groups in the development of the SPSA.

The Stakeholder Engagement process is an ongoing, annual process. Describe the process used to involve advisory committees, parents, students, school faculty and staff, and the community in the development of the SPSA and the annual review and update.

[This section meets the requirements for TSI and ATSI.]

[When completing this section for CSI, the LEA shall partner with the school in the development and implementation of this plan.]

Resource Inequities

Schools eligible for CSI or ATSI must identify resource inequities, which may include a review of LEAand school-level budgeting as a part of the required needs assessment. Identified resource inequities must be addressed through implementation of the CSI or ATSI plan. Briefly identify and describe any resource inequities identified as a result of the required needs assessment and summarize how the identified resource inequities are addressed in the SPSA.

[This section meets the requirements for CSI and ATSI. If the school is not identified for CSI or ATSI this section is not applicable and may be deleted.]

Goals, Strategies, Expenditures, & Annual Review

In this section a school provides a description of the annual goals to be achieved by the school. This section also includes descriptions of the specific planned strategies/activities a school will take to meet the identified goals, and a description of the expenditures required to implement the specific strategies and activities.

Goal

State the goal. A goal is a broad statement that describes the desired result to which all strategies/activities are directed. A goal answers the question: What is the school seeking to achieve?

It can be helpful to use a framework for writing goals such the S.M.A.R.T. approach. A S.M.A.R.T. goal is one that is **S**pecific, **M**easurable, **A**chievable, **R**ealistic, and **T**ime-bound. A level of specificity is needed in order to measure performance relative to the goal as well as to assess whether it is reasonably achievable. Including time constraints, such as milestone dates, ensures a realistic approach that supports student success.

A school may number the goals using the "Goal #" for ease of reference.

[When completing this section for CSI, TSI, and ATSI, improvement goals shall align to the goals, actions, and services in the LEA LCAP.]

Identified Need

Describe the basis for establishing the goal. The goal should be based upon an analysis of verifiable state data, including local and state indicator data from the California School Dashboard (Dashboard) and data from the School Accountability Report Card, including local data voluntarily collected by districts to measure pupil achievement.

[Completing this section fully addresses all relevant federal planning requirements]

Annual Measurable Outcomes

Identify the metric(s) and/or state indicator(s) that the school will use as a means of evaluating progress toward accomplishing the goal. A school may identify metrics for specific student groups. Include in the baseline column the most recent data associated with the metric or indicator available at the time of adoption of the SPSA. The most recent data associated with a metric or indicator includes data reported in the annual update of the SPSA. In the subsequent Expected Outcome column, identify the progress the school intends to make in the coming year.

[When completing this section for CSI the school must include school-level metrics related to the metrics that led to the school's identification.]

[When completing this section for TSI/ATSI the school must include metrics related to the specific student group(s) that led to the school's identification.]

Strategies/Activities

Describe the strategies and activities being provided to meet the described goal. A school may number the strategy/activity using the "Strategy/Activity #" for ease of reference.

Planned strategies/activities address the findings of the needs assessment consistent with state priorities and resource inequities, which may have been identified through a review of the local educational agency's budgeting, its local control and accountability plan, and school-level budgeting, if applicable.

[When completing this section for CSI, TSI, and ATSI, this plan shall include evidence-based interventions and align to the goals, actions, and services in the LEA LCAP.]

[When completing this section for CSI and ATSI, this plan shall address through implementation, identified resource inequities, which may have been identified through a review of LEA- and school-level budgeting.]

Students to be Served by this Strategy/Activity

Indicate in this box which students will benefit from the strategies/activities by indicating "All Students" or listing one or more specific student group(s) to be served.

[This section meets the requirements for CSI.]

[When completing this section for TSI and ATSI, at a minimum, the student groups to be served shall include the student groups that are consistently underperforming, for which the school received the TSI or ATSI designation. For TSI, a school may focus on all students or the student group(s) that led to identification based on the evidence-based interventions selected.]

Proposed Expenditures for this Strategy/Activity

For each strategy/activity, list the amount(s) and funding source(s) for the proposed expenditures for the school year to implement these strategies/activities. Specify the funding source(s) using one or more of the following: LCFF, Federal (if Federal, identify the Title and Part, as applicable), Other State, and/or Local.

Proposed expenditures that are included more than once in a SPSA should be indicated as a duplicated expenditure and include a reference to the goal and strategy/activity where the expenditure first appears in the SPSA. Pursuant to Education Code, Section 64001(g)(3)(C), proposed expenditures, based on the projected resource allocation from the governing board or governing body of the LEA, to address the findings of the needs assessment consistent with the state priorities including identifying resource inequities which may include a review of the LEA's budgeting, its LCAP, and school-level budgeting, if applicable.

[This section meets the requirements for CSI, TSI, and ATSI.]

[NOTE: Federal funds for CSI shall not be used in schools identified for TSI or ATSI. In addition, funds for CSI shall not be used to hire additional permanent staff.]

Annual Review

In the following Analysis prompts, identify any material differences between what was planned and what actually occurred as well as significant changes in strategies/activities and/ or expenditures from the prior year. This annual review and analysis should be the basis for decision-making and updates to the plan.

Analysis

Using actual outcome data, including state indicator data from the Dashboard, analyze whether the planned strategies/activities were effective in achieving the goal. Respond to the prompts as instructed. Respond to the following prompts relative to this goal. If the school is in the first year of implementing the goal the Annual Review section is not required and this section may be deleted.

- Describe the overall implementation of the strategies/activities and the overall effectiveness of the strategies/activities to achieve the articulated goal.
- Briefly describe any major differences between either/or the intended implementation or the budgeted expenditures to implement the strategies/activities to meet the articulated goal.
- Describe any changes that will be made to the goal, expected annual measurable outcomes, metrics/indicators, or strategies/activities to achieve this goal as a result of this analysis and analysis of the data provided in the Dashboard, as applicable. Identify where those changes can be found in the SPSA.

[When completing this section for CSI, TSI, or ATSI, any changes made to the goals, annual measurable outcomes, metrics/indicators, or strategies/activities, shall meet the CSI, TSI, or ATSI planning requirements. CSI, TSI, and ATSI planning requirements are listed under each section of the Instructions. For example, as a result of the Annual Review and Update, if changes are made to a goal(s), see the Goal section for CSI, TSI, and ATSI planning requirements.]

Budget Summary

In this section a school provides a brief summary of the funding allocated to the school through the ConApp and/or other funding sources as well as the total amount of funds for proposed expenditures described in the SPSA. The Budget Summary is required for schools funded through the ConApp and that receive federal funds for CSI. If the school is not operating a Title I schoolwide program this section is not applicable and may be deleted.

From its total allocation for CSI, the LEA may distribute funds across its schools that meet the criteria for CSI to support implementation of this plan. In addition, the LEA may retain a portion of its total allocation to support LEA-level expenditures that are directly related to serving schools eligible for CSI.

Budget Summary

A school receiving funds allocated through the ConApp should complete the Budget Summary as follows:

- Total Funds Provided to the School Through the Consolidated Application: This amount is the total amount of funding provided to the school through the ConApp for the school year. The school year means the fiscal year for which a SPSA is adopted or updated.
- Total Funds Budgeted for Strategies to Meet the Goals in the SPSA: This amount is the total of the proposed expenditures from all sources of funds associated with the strategies/activities reflected in the SPSA. To the extent strategies/activities and/or proposed expenditures are listed in the SPSA under more than one goal, the expenditures should be counted only once.

A school receiving federal funds for CSI should complete the Budget Summary as follows:

• Total Federal Funds Provided to the School from the LEA for CSI: This amount is the total amount of funding provided to the school from the LEA.

[NOTE: Federal funds for CSI shall not be used in schools eligible for TSI or ATSI. In addition, funds for CSI shall not be used to hire additional permanent staff.]

Appendix A: Plan Requirements

Schoolwide Program Requirements

This School Plan for Student Achievement (SPSA) template meets the requirements of a schoolwide program plan. The requirements below are for planning reference.

A school that operates a schoolwide program and receives funds allocated through the ConApp is required to develop a SPSA. The SPSA, including proposed expenditures of funds allocated to the school through the ConApp, must be reviewed annually and updated by the SSC. The content of a SPSA must be aligned with school goals for improving student achievement.

Requirements for Development of the Plan

- I. The development of the SPSA shall include both of the following actions:
 - A. Administration of a comprehensive needs assessment that forms the basis of the school's goals contained in the SPSA.
 - 1. The comprehensive needs assessment of the entire school shall:
 - a. Include an analysis of verifiable state data, consistent with all state priorities as noted in Sections 52060 and 52066, and informed by all indicators described in Section 1111(c)(4)(B) of the federal Every Student Succeeds Act, including pupil performance against state-determined long-term goals. The school may include data voluntarily developed by districts to measure pupil outcomes (described in the Identified Need); and
 - b. Be based on academic achievement information about all students in the school, including all groups under §200.13(b)(7) and migratory children as defined in section 1309(2) of the ESEA, relative to the State's academic standards under §200.1 to
 - i. Help the school understand the subjects and skills for which teaching and learning need to be improved; and
 - ii. Identify the specific academic needs of students and groups of students who are not yet achieving the State's academic standards; and
 - iii. Assess the needs of the school relative to each of the components of the schoolwide program under §200.28.
 - iv. Develop the comprehensive needs assessment with the participation of individuals who will carry out the schoolwide program plan.
 - v. Document how it conducted the needs assessment, the results it obtained, and the conclusions it drew from those results.
 - B. Identification of the process for evaluating and monitoring the implementation of the SPSA and progress towards accomplishing the goals set forth in the SPSA (described in the Expected Annual Measurable Outcomes and Annual Review and Update).

Requirements for the Plan

- II. The SPSA shall include the following:
 - A. Goals set to improve pupil outcomes, including addressing the needs of student groups as identified through the needs assessment.

- B. Evidence-based strategies, actions, or services (described in Strategies and Activities)
 - 1. A description of the strategies that the school will be implementing to address school needs, including a description of how such strategies will-
 - a. provide opportunities for all children including each of the subgroups of students to meet the challenging state academic standards
 - b. use methods and instructional strategies that:
 - i. strengthen the academic program in the school,
 - ii. increase the amount and quality of learning time, and
 - iii. provide an enriched and accelerated curriculum, which may include programs, activities, and courses necessary to provide a well-rounded education.
 - c. Address the needs of all children in the school, but particularly the needs of those at risk of not meeting the challenging State academic standards, so that all students demonstrate at least proficiency on the State's academic standards through activities which may include:
 - i. strategies to improve students' skills outside the academic subject areas;
 - ii. preparation for and awareness of opportunities for postsecondary education and the workforce;
 - iii. implementation of a schoolwide tiered model to prevent and address problem behavior;
 - iv. professional development and other activities for teachers, paraprofessionals, and other school personnel to improve instruction and use of data; and
 - v. strategies for assisting preschool children in the transition from early childhood education programs to local elementary school programs.
- C. Proposed expenditures, based on the projected resource allocation from the governing board or body of the local educational agency (may include funds allocated via the ConApp, federal funds for CSI, any other state or local funds allocated to the school), to address the findings of the needs assessment consistent with the state priorities, including identifying resource inequities, which may include a review of the LEAs budgeting, it's LCAP, and school-level budgeting, if applicable (described in Proposed Expenditures and Budget Summary). Employees of the schoolwide program may be deemed funded by a single cost objective.
- D. A description of how the school will determine if school needs have been met (described in the Expected Annual Measurable Outcomes and the Annual Review and Update).
 - 1. Annually evaluate the implementation of, and results achieved by, the schoolwide program, using data from the State's annual assessments and other indicators of academic achievement;
 - 2. Determine whether the schoolwide program has been effective in increasing the achievement of students in meeting the State's academic standards, particularly for those students who had been furthest from achieving the standards; and
 - 3. Revise the plan, as necessary, based on the results of the evaluation, to ensure continuous improvement of students in the schoolwide program.

- E. A description of how the school will ensure parental involvement in the planning, review, and improvement of the schoolwide program plan (described in Educational Partner Involvement and/or Strategies/Activities).
- F. A description of the activities the school will include to ensure that students who experience difficulty attaining proficient or advanced levels of academic achievement standards will be provided with effective, timely additional support, including measures to
 - 1. Ensure that those students' difficulties are identified on a timely basis; and
 - 2. Provide sufficient information on which to base effective assistance to those students.
- G. For an elementary school, a description of how the school will assist preschool students in the successful transition from early childhood programs to the school.
- H. A description of how the school will use resources to carry out these components (described in the Proposed Expenditures for Strategies/Activities).
- I. A description of any other activities and objectives as established by the SSC (described in the Strategies/Activities).

Authority Cited: S Title 34 of the Code of Federal Regulations (34 CFR), sections 200.25-26, and 200.29, and sections-1114(b)(7)(A)(i)-(iii) and 1118(b) of the ESEA. EC sections 6400 et. seq.

Appendix B:

Plan Requirements for School to Meet Federal School Improvement Planning Requirements

For questions or technical assistance related to meeting Federal School Improvement Planning Requirements, please contact the CDE's School Improvement and Support Office at SISO@cde.ca.gov.

Comprehensive Support and Improvement

The LEA shall partner with stakeholders (including principals and other school leaders, teachers, and parents) to locally develop and implement the CSI plan for the school to improve student outcomes, and specifically address the metrics that led to eligibility for CSI (Educational Partner Involvement).

The CSI plan shall:

- Be informed by all state indicators, including student performance against state-determined long-term goals (Goal, Identified Need, Expected Annual Measurable Outcomes, Annual Review and Update, as applicable);
- Include evidence-based interventions (Strategies/Activities, Annual Review and Update, as applicable) (For resources related to evidence-based interventions, see the U.S. Department of Education's "Using Evidence to Strengthen Education Investments" at https://www2.ed.gov/policy/elsec/leg/essa/guidanceuseseinvestment.pdf);
- 3. Be based on a school-level needs assessment (Goal, Identified Need, Expected Annual Measurable Outcomes, Annual Review and Update, as applicable); and
- 4. Identify resource inequities, which may include a review of LEA- and school-level budgeting, to be addressed through implementation of the CSI plan (Goal, Identified Need, Expected Annual Measurable Outcomes, Planned Strategies/Activities; and Annual Review and Update, as applicable).

Authority Cited: Sections 1003(e)(1)(A), 1003(i), 1111(c)(4)(B), and 1111(d)(1) of the ESSA.

Targeted Support and Improvement

In partnership with stakeholders (including principals and other school leaders, teachers, and parents) the school shall develop and implement a school-level TSI plan to improve student outcomes for each subgroup of students that was the subject of identification (Educational Partner Involvement).

The TSI plan shall:

- Be informed by all state indicators, including student performance against state-determined long-term goals (Goal, Identified Need, Expected Annual Measurable Outcomes, Annual Review and Update, as applicable); and
- Include evidence-based interventions (Planned Strategies/Activities, Annual Review and Update, as applicable). (For resources related to evidence-based interventions, see the U.S. Department of Education's "Using Evidence to Strengthen Education Investments" <u>https://www2.ed.gov/policy/elsec/leg/essa/guidanceuseseinvestment.pdf</u>.)

Authority Cited: Sections 1003(e)(1)(B), 1003(i), 1111(c)(4)(B) and 1111(d)(2) of the ESSA.

Additional Targeted Support and Improvement

A school identified for ATSI shall:

 Identify resource inequities, which may include a review of LEA- and school-level budgeting, which will be addressed through implementation of its TSI plan (Goal, Identified Need, Expected Annual Measurable Outcomes, Planned Strategies/Activities, and Annual Review and Update, as applicable).

Authority Cited: Sections 1003(e)(1)(B), 1003(i), 1111(c)(4)(B), and 1111(d)(2)(c) of the ESSA.

Single School Districts and Charter Schools Identified for School Improvement

Single school districts (SSDs) or charter schools that are identified for CSI, TSI, or ATSI, shall develop a SPSA that addresses the applicable requirements above as a condition of receiving funds (EC Section 64001[a] as amended by Assembly Bill [AB] 716, effective January 1, 2019).

However, a SSD or a charter school may streamline the process by combining state and federal requirements into one document which may include the local control and accountability plan (LCAP) and all federal planning requirements, provided that the combined plan is able to demonstrate that the legal requirements for each of the plans is met (EC Section 52062[a] as amended by AB 716, effective January 1, 2019).

Planning requirements for single school districts and charter schools choosing to exercise this option are available in the LCAP Instructions.

Authority Cited: EC sections 52062(a) and 64001(a), both as amended by AB 716, effective January 1, 2019.

Appendix C: Select State and Federal Programs

For a list of active programs, please see the following links:

Programs included on the Consolidated Application: <u>https://www.cde.ca.gov/fg/aa/co/</u> ESSA Title I, Part A: School Improvement: <u>https://www.cde.ca.gov/sp/sw/t1/schoolsupport.asp</u> Available Funding: <u>https://www.cde.ca.gov/fg/fo/af/</u>

Developed by the California Department of Education, January 2019